

Touching at a distance: the elaboration of communicative functions from the perspective of the interactants

Robin Héron, Stéphane Safin, Michael J Baker, Zhuoming Zhang, Eric Lecolinet, Françoise Détienne

▶ To cite this version:

Robin Héron, Stéphane Safin, Michael J Baker, Zhuoming Zhang, Eric Lecolinet, et al.. Touching at a distance: the elaboration of communicative functions from the perspective of the interactants. Frontiers in Psychology, 2024, 15, 10.3389/fpsyg.2024.1497289. hal-04846977

HAL Id: hal-04846977 https://telecom-paris.hal.science/hal-04846977v1

Submitted on 18 Dec 2024

HAL is a multi-disciplinary open access archive for the deposit and dissemination of scientific research documents, whether they are published or not. The documents may come from teaching and research institutions in France or abroad, or from public or private research centers. L'archive ouverte pluridisciplinaire **HAL**, est destinée au dépôt et à la diffusion de documents scientifiques de niveau recherche, publiés ou non, émanant des établissements d'enseignement et de recherche français ou étrangers, des laboratoires publics ou privés.



Touching at a distance: the elaboration of communicative functions from the perspective of the interactants

- 1 Robin Héron^{1*}, Stéphane Safin¹, Michael Baker¹, Zhuoming Zhang², Eric Lecolinet², Françoise
- 2 **Détienne**¹
- 3 ¹i3, UMR-9217 CNRS Télécom Paris, Institut Polytechnique de Paris, Palaiseau, France
- 4 ²LTCI, Télécom Paris, Institut polytechnique de Paris, Palaiseau, France
- 5 * Correspondence:
- 6 Corresponding Author
- 7 robin.r.heron@gmail.com
- 8 Keywords: mediated social touch, interactive alignment, common ground, social context,
- 9 remote communication.

10 Abstract

- 11 Touch is an inherent part of human social interactions and the diversity of its functions has been
- 12 highlighted in numerous works. Given the varied roles of touch, with technology-mediated
- communication being a big part of our everyday lives, research has been interested in enabling and
- enhancing distant social interactions with mediated touch over networks. Due to the complexity of
- 15 the sense of touch and technological limitations, multimodal devices have been developed and
- investigated. In this article, we explore the use of mediated visual touch in distant social interaction.
- 17 Adopting an interactionist and collaborative approach to human communication, we focus on the
- 18 communicative functions of distant touch behaviours which interactants co-elaborate throughout their
- mediated interactions. For this purpose, we conducted an exploratory study placing five romantically
- 20 involved couples in interaction, where each discussed shared biographical events via a video call,
- using mediated touch devices (producing tactile cues and coloured lights). Their interactions were
- 22 recorded, and excerpts were presented to participants in interviews using a collective confrontation
- 23 technique (participants are confronted with a recording of their activity and encouraged to comment
- on it). This technique allows a better understanding of the participants' points of view on their use of
- on rej. This technique unows a sected anaerstanding of the participants points of view of their use of
- 25 the touch devices in context. Through analysis of the interviews, our results highlight: (1) a variety of
- visual-touch functions with a redistribution of functions mostly supported by other modalities of
- 27 communication in face-to-face interactions, such as illustrating aspects of the ongoing conversation;
- 28 (2) the visual-touch characteristics as well as the verbal, paraverbal and non-verbal indicators of the
- interactional context considered by the participants to make sense of the stimuli and; (3) the
- 30 multifactorial and dynamic aspects of the co-elaboration process of the visual-touch functions,
- reaffirming the role of interactional context, combined with cultural and biographical knowledge, in
- 32 the meaning making.

33

1 Introduction

- 34 Social touch touch behaviours occurring within social interactions, such as handshaking, hugging,
- kissing on the cheeks, patting the shoulder, etc. supports a wide range of functions in human social
- 36 life, and it is through the context of interaction that interactants can determine the meaning of a touch
- 37 (e.g., van Erp and Toet, 2015; Jones & Yarbrough, 1985).

- 38 Given the diverse roles of touch in our social interactions, especially with regard to affective
- 39 communication, interest in its integration into technology-mediated interactions is growing (van Erp
- 40 & Toet, 2015), not least because of globalisation that leads to more individuals living distant in
- space, separated from family and friends (Janta, Cohen & Williams, 2015; Ryan, Klekowski Von
- 42 Koppenfels, & Mulholland, 2015). Most studies focus on the emotional meaning of mediated touch
- 43 in restricted experimental settings, where subjects are asked to judge the emotions expressed by
- 44 discrete touching events, reporting greater feelings of connectedness, as well as the communication
- of several affects with various mediated touch devices (e.g., Bailenson et al., 2007; Rantala et al.,
- 46 2013; Tsalamlal et al., 2013). In order to enhance mediated communication and overcome the
- 47 limitations of current technology, multimodal devices have been investigated. For instance,
- 48 researchers in pseudo-haptics are able to simulate social touch and elicit a feeling of presence by
- 49 combining visual and auditory cues (Desnoyer-Steward, 2023). Regarding the integration of
- additional modalities to mediated touch devices, research on visuo-tactile stimuli (combining visual
- and tactile cues through the means of a technological device, referred to as "visual-touch" in the rest
- of the article) has shown enhanced emotional communication in laboratory situations (Wilson and
- Brewster, 2017; Zhang et al., 2019). Exploring mediated touch in more complex interactional
- settings, a few studies of mediated touch have allowed for the observation of functions of touch in
- social interaction, such as *turn-taking* e.g., to help change who has the floor and co-verbal touch
- 56 functions such as *emphasis* the interactants use touch devices to emphasise certain words or
- 57 utterances (Chang et al., 2002), as well as the construction of idiosyncratic meanings over time (Park
- et al., 2013). These studies allow for the observation of some mediated touch functions, though their
- 59 methodological frameworks lack a clear theoretical background to address the understanding of
- 60 mediated touch in interaction, especially the role played by the verbal interaction in the interactants'
- 61 co-elaboration of the touch functions.
- Our research aims to go further, combining the use of a multimodal device and a naturalistic
- 63 interactional context. We explore visual-touch and how its functions are co-elaborated in interaction.
- The originality of our exploratory study of visual touch is to adopt a collaborative model of human
- 65 interaction, according to which meaning emerges from social interaction. This can be distinguished
- from the classic encoding-decoding model more widely followed in HCI (e.g., Bailenson et al., 2007;
- Rantala et al., 2013; Wilson & Brewster, 2017) that posits a univocal relation between the form of
- touch (e.g., a stroke with a certain intensity) and its function (e.g., communicating a specific
- 69 emotion).

78

79

- 70 Our results highlight: (1) twelve functions of mediated touch falling into three main dimensions of
- 71 interactions, with a redistribution of functions across the modalities of communication in distant
- 72 mediated interactions for instance, we observed an illustration function (interactants using the
- device to illustrate physical, emotional or conceptual aspects of their stories) mostly supported by co-
- speech gestures in face-to-face interaction; (2) several indicators drawn from visual-touch
- characteristics and the context of the interaction to make sense of the stimuli; (3) the co-elaboration
- 76 process relying on these indicators, reaffirming the role of interactional context, combined with
- cultural and biographical knowledge, in meaning making.

2 Related Work

2.1 The functions of social touch in face-to-face interactions

- 80 Social touch plays an important role in the communication of emotions in daily life. Jones and
- Yarbrough (1985) highlighted Positive Affect touches, including the communication of affection and

- support, which has been studied extensively. For instance, Hertenstein *et al.* (2006; 2009)
- 83 investigated the communication of affects through touch, using pairs of participants. Their results
- 84 indicate that it is possible to communicate distinct emotions through touch, including for instance
- anger, sadness, disgust, love, and sympathy. Besides the mere communication of affects, touch helps
- 86 to maintain and negotiate social relationships. In social interactions, touch facilitates mutual
- 87 understanding as interactants can emphasise certain elements of the verbal modality (words,
- sentences) or modulate the tone or mood of the interaction by introducing a playful dimension (e.g.,
- 89 Jones & Yarbrough, 1985, Knapp, 1978).
- 90 In general, social touch shows multiple beneficial effects on health and well-being. Several studies
- 91 report that physical contact (e.g. holding hands, hugging) with a close relative helps reducing pain,
- 92 stress and blood pressure (Ditzen et al., 2007; Grewen et al., 2003; Master et al., 2009); touching
- 93 with non-relatives also has beneficial effects on heart rate, stress levels and inflammation (Henricson
- et al., 2008; Thomas & Kim, 2021; Whitcher & Fisher, 1979). Therefore, the lack of touch may be
- detrimental to human health (Floyd, 2014). However, touch behaviours have decreased in recent
- years, especially with the Covid-19 pandemic (Field et al., 2020), leading to challenges for
- 97 establishing new touch practices (Zhang et al., 2021). In that regard, mediated social touch can be
- 98 seen as a way to overcome the lack of actual social touch, raising the questions of how to design
- 99 social touch devices and for what purpose, as discussed by Jewitt et al. (2021).

2.2 Mediated social (visual-)touch communication

- Aiming to enhance computer-mediated communication with regards to affective aspects, research has
- investigated ways to convey touch at a distance. It appears that mediated social touch can also have a
- positive effect on health and well-being. When confronted with a sad emotion, mediated social touch
- in the form of warmth and vibration can help to mitigate participants' sadness responses by reducing
- heart rate (Cabibihan et al., 2012). Furthermore, it has been shown that mediated social touch can
- also reduce the level of the stress hormone cortisol (Sumioka et al., 2013). As in the case of actual
- social touch, mediated social touch research also largely focuses on the communication of affect –
- showing a variety of discrete emotions or variations in valence (i.e., emotional pleasure) and arousal
- 109 (i.e., physiological arousal associated with emotion) scales (Bailenson et al., 2007; Rantala et al.,
- 2013; Tsalamlal et al., 2013; Wilson & Brewster, 2017) and increased feelings of connectedness
- (Giannopoulos et al., 2008; Nakanishi et al., 2014; Sallnäs, 2010) allowed by touch in remote
- situations.

100

- The expressiveness of social touch devices is limited due to cost and technology, and mediated touch
- stimuli can be difficult to discriminate from one another (Zhang et al. 2019). In that regard,
- researchers have explored the use of multimodal signals for enhanced affective communication. In
- virtual reality research, for example, pseudo-haptic (a technique to simulate tactile sensation in
- virtual environments through other modalities) notably uses the tactile-visual interaction by
- 118 combining the sensorimotor actions of the user with visual feedback (Lécuyer, 2009). Recent work
- suggests that it is possible to use a combination of visual and auditory cues to simulate social touch
- between interactants in a virtual environment and elicit a feeling of presence (Desnoyer-Steward,
- 121 2023). Vision appears to have a strong cross-modal interaction with touch (Gallace & Spence, 2010)
- and several studies highlight increased haptic spatial perception and tactile acuity with co-occurrent
- visual cues (Eads, Lorimer Moseley, & Hiller, 2015; Newport, Rabb & Jackson, 2002). Both the
- perception speed and accuracy of touch are improved with additional visual cues, and spatially
- 125 congruent visual cues can affect tactile perception (Mancini et al., 2010).

- Researchers such as Wilson and Brewster (2017), as well as Zhang and colleagues (2019), studied
- the integration of colours into touch devices, since this has been shown to influence affective
- 128 communication (Valdez & Mehrabian, 1994; Suk & Irtel, 2008; Wilms & Oberfeld, 2018) and touch
- perception (Simner & Ludwig, 2012). Their results suggest broadened possibilities in affective
- communication when using multimodal devices combining tactile cues through vibrations, visual
- cues using colours (Wilson & Brewster, 2017) and congruent visual patterns (Zhang et al., 2019).

2.3 Context matters, social interaction even more

- 133 Most mediated touch studies have been conducted under strict experimental conditions, without
- actual interaction between the person touching and the person being touched, with the objective of
- correlating specific forms to specific meanings. For instance, Wilson and Brewster (2017) presented
- their stimuli and asked the participants to adjust cursors on a computer screen for two scales
- 137 (emotional arousal and valence), without human-human interaction. However, researchers have long
- pointed out the limits of considering only the tactile features of social touch (Jones & Yarbrough,
- 139 1985; van Erp & Toet, 2015).

132

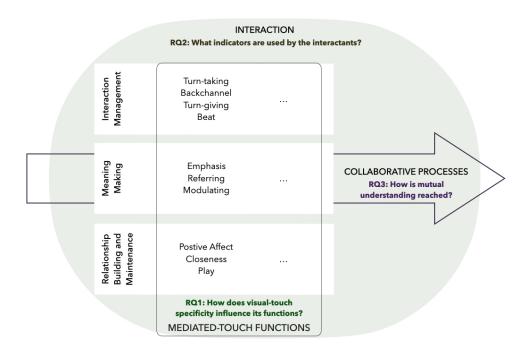
- 140 Aiming for a finer understanding of the construction of the meaning of affects conveyed through
- mediated touch, some researchers integrated contextual cues in their experimental protocols to
- investigate how they could alter the meanings of touch behaviours. Results suggest that textual and
- facial cues can modulate the perceived emotion of mediated touch behaviours (Ipakchian Askari,
- Haans, Bos, et al., 2020; Teyssier et al., 2020). Price et al. (2022) highlighted the crucial role of
- 145 context for the elaboration of meaning. In two experimental studies, they showed that mediated social
- touch using pressure and temperature can convey a myriad of emotions between people who have
- close relationships (e.g., partners, friends), depending on the sensorial characteristics of touch, and on
- its context of occurrence (e.g., the relationship of the interactants, textual context), which helps to
- "negotiate the ambiguity". The importance of the context surrounding both interactants is also
- reaffirmed by the Remote Social Touch framework proposed by Alsamarei and Bahar Şener (2023).
- 151 Investigating touch in everyday life between couples, Sailer and colleagues (2024) underline "the
- 152 complexity of interpersonal touch in everyday life". Their results indicate that the interaction partner,
- situational characteristics and needs fulfilment, such as relatedness, are better determinants of the
- valence of a touch experience, in comparison with its physical characteristics.
- Most of the studies of mediated touch in interaction consist of a controlled environment where
- researchers identify the effect of one or more factors on a small number of dependent variables (e.g.,
- 157 feelings of presence, helping behaviour, task success) (e.g., Haans & IJsselsteijn, 2009; Nakanishi et
- al., 2014). However, a small number of studies explore mediated touch in social interactions under
- certain tasks or conditions (e.g., making a list of objects dedicated to survival, communicating
- exclusively by audio and touch, minimising the use of speech), thus paving the way to identifying
- potential functions of mediated social touch in interaction.
- 162 Chang et al. (2002), used the ComTouch device (connected smartphones allowing the transmission
- and reception of vibrations) and audio communication, following an experimental protocol. Their
- study highlighted four categories of mediated touch functions: *emphasis* (highlighting certain points
- in the message); turn taking (to make the exchange more fluid); mimicry (a game of imitation with
- vibration patterns); and *coding*. The latter is particularly used when speech is limited, where creating
- a code allows speakers to exchange "yes/no" responses or to count. The work of Park et al. (2013)
- with the POKE system (a phone with an area that swells in response to pressure on the remotely
- 169 connected phone) through a longitudinal study with three couples in a long-distance relationship,

- showed the emergence of a shared code (e.g., "I love you" represented by two very weak touches;
- "it's annoying" represented by six strong and fast touches) amongst couples.
- 172 These studies give an insight into functions of mediated touch and their elaboration throughout social
- interaction. Our aim is to go further, hence our need for a clear theoretical and methodological
- 174 framework to comprehend how social visual touch functions are co-elaborated in interaction.

175 2.4 An interactive-collaborative approach to the study of mediated touch in interaction

- 176 As suggested by the manifesto of Jewitt *et al.* (2021), in order to design touch we believe that it is
- necessary to understand mediated social touch throughout the course of an interaction. Therefore, in
- line with Huisman's (2022) perspective, our position is that the analysis of social interactions is better
- suited to explaining social touch interactions and "how we understand each other in day to-day
- interactions" (*ibid.*, p.3). In a verbal interaction, speaker and addressee co-construct the interaction
- itself; even while listening, interactants actively regulate the interaction through numerous
- behaviours signalling their degree of attention and (lack of) understanding (Kerbrat-Orecchioni,
- 183 1996). We see inter-action as a series of interdependent actions, verbal or not, which mutually
- influence each other, involving two or more interactants (Baker, 2004; Olry-Louis, 2011) or as
- Goffman stated, interaction "may be roughly defined as the reciprocal influence of individuals upon
- one another's actions when in one another's immediate physical presence [in our case,
- telepresence]." (Goffman, 1959, p.15).
- According to a collaborative theory of human communication, the function of touch is contextual in
- an extended sense, taking into account the dynamic evolution of the interaction context. Whereas this
- paradigm has been extensively used to understand the communicative functions of various modalities
- of communication (e.g., verbal, gestural) it has not been mobilised to understand the functions of the
- 192 tactile modality.
- The co-elaboration of the functions of touch can be understood in terms of the processes of: (1)
- interactive alignment (Garrod & Pickering, 2009) automatic alignment of para-verbal behaviour in
- the interaction (e.g., alignment of posture or speech rate) and (2) grounding (Clark & Brennan,
- 196 1991; Clark & Schaefer, 1989) the interactive process by which interactants exchange evidence
- about what they do (not) understand over the course of a conversation, as they accrue common
- ground by a collaborative effort. In these theoretical frameworks, the co-elaboration of the
- associations between forms and meanings is observed at the micro level with *ad hoc* constructions,
- and not only with associations that are stable in time, observed at the macro level. For instance, when
- 201 two persons are having a conversation about a child and the first interactant utters "He's still healthy"
- followed by the second interactant who utters "He's still walking around", both forms (healthy and
- still walking) are locally associated with the same meaning (Brône & Zima, 2014).
- Vion (1992) proposes to categorise the different functions of verbal interactions through three main
- dimensions: interaction management, meaning making and relationship building. In the following
- 206 paragraphs, we briefly review verbal, para-verbal and non-verbal functions according to these
- dimensions.
- 208 Interaction management through the verbal modality, interactants can give feedback, structure the
- 209 interaction or manage turns with dialogue control acts (Bunt, 1994) or turn-taking acts (Traum &
- Hinkelman, 1992). Non-verbal and paraverbal behaviours also helps, as in the initiation and closing
- of the interaction (Floyd et al., 2000; Kendon, 1990; Knapp et al., 1973), turn management (Duncan,
- 212 1972; Knapp, 1978) or speech segmentation (Burgoon et al., 2016; Quek et al., 2002) with gaze, hand
- 213 gesture, or prosody.

- 214 Meaning making by their verbal behaviour such as informative acts (e.g., question, inform,
- correction) (Bunt,1994), grounding (e.g., repairs, continuers, acknowledgments) and core speech acts
- 216 (e.g., inform, suggest) (Traum & Hinkelman, 1992), interactants co-elaborate the meanings of their
- interventions. Through prosody, the interactants can make more precise or modulate meanings,
- 218 notably in the case of humour or irony (Attardo et al., 2003; Bryant & Fox Tree, 2005), and add
- emphasis to the verbal content (Chieffi & Ricci, 2005; Quek et al., 2002). Iconic gestures forms
- related to meanings can also accompany speech (Hadar & Butterworth, 1997; McNeill, 1992).
- 221 Relationship building paraverbal and nonverbal behaviours such as emotional communication
- 222 (Buck et al., 1992) with facial expressions (Ekman et al., 1972), prosodic and paraverbal cues (Banse
- & Scherer, 1996) or touch (Hertenstein et al., 2006) play an important role in the co-construction of
- relationships through the course of their interactions.
- As for verbal interactions, we posit that mediated (visual-)touch functions are co-elaborated in action
- by the interactants taking context into account (un)consciously. They can be analysed through the
- three aforementioned dimensions.
- Our study aims at understanding how the functions of visual-touch emerge in interaction. For that
- purpose, we address three research questions:
- RQ1: How does the specificity of visual-touches influence the elaboration of their functions?
- RQ2: What are the indicators used by interactants to elaborate the functions of their visual-touches?
- RQ3: How do interactants reach mutual understanding of visual-touches in interaction?
- In brief, the frameworks described above scaffold our work as follows (cf. Figure 1). Tthe dimensions
- of interaction functions (Vion, 1992) and previously highlighted functions (Héron et al., 2022;
- presented in section 3.5) will enable us to understand how the characteristics of VisualTouch influence
- 237 its use (RQ1). The understanding of the interaction as a series of interdependent multimodal actions
- 238 (Kerbrat-Orecchioni, 1996; Baker, 2004) will guide our identification of the indicators used to
- elaborate the functions of visual-touch (RQ2). Finally, theories of human communication (Garrod &
- 240 Pickering, 2009; Clark & Brennan, 1991), positing that meaning is co-elaborated through interactive
- and collaborative processes, will frame our approach to the mutual understanding of visual-touch
- functions (RQ3).



243

244

245 246

247 248 249

250

251

Figure 1 – Frameworks and Research Question integration

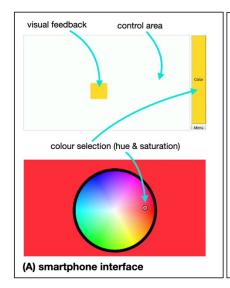
note: The figure illustrates the framework we use to address each research question. The large round shape represents a social interaction, within which are presented the dimensions of functions (Vion, 1992) with the associated functions of mediatedtouch (highlighted by Héron et al., 2022) as well as empty spaces for possible specific functions of visual-touch (or alternative mediated-touch devices). An arrow runs through the interaction to depict the dynamic and collaborative processes taking place within the interaction. The research questions (RQ) are associated with the different frameworks.

3 Method

A mediated-touch device: VisualTouch 3.1

- 252 The device we used in our research is based on multimodality (tactile and colour stimuli) which has
- been previously acknowledged as being able to communicate emotion combined in mediated touch 253
- 254 devices (see section 2.2.) (Huisman & Darriba Frederiks, 2013; Wilson & Brewster, 2017). A first
- prototype of this device (combining vibration and coloured visual patterns) has previously 255
- demonstrated its possibilities for affective communication in a laboratory experiment (Zhang et al., 256
- 257 2019).
- 258 The current prototypes used in this study were slightly revised in order to work wirelessly in
- 259 interactional contexts. They comprise two superimposed layers: 60 multicoloured LEDs and 10
- 260 servomotors each moving a small rod (1 servomotor for 6 LEDs, instead of the 60 vibration actuators
- 261 in the original design which were leading to lags over time). The idea behind this two-layered device
- is for the visual cues to alleviate the ambiguity of the tactile stimuli alone. Thus, every stimulus 262
- 263 received combines visual and tactile sensations congruently mapped on the forearm (participants
- wore the device on the arm of their choice). The competition between neural representations and the 264
- 265 recruitment of attentional resources results in a visual dominance effect (Hartcher-O'Brien et al.,
- 266 2008), so that users generally do not perceive small conflicts between visual and tactile cues
- 267 (Ramachandran & Rogers-Ramachandran, 1996). The two layers and all the circuitry are integrated
- into a 3D-printed case, and the LEDs are covered by a translucent screen. Each device has a Wi-Fi 268
- 269 antenna and a battery, enabling it to operate completely independently. The devices are automatically
- 270 connected to a Wi-Fi router, to which the smartphones used to control them are also connected.

The devices are controlled by a web application (accessible via smartphone) that allows the users to select the colour and draw visual-touches on a white interface. In order to select a colour, the participant has to first touch the coloured zone on the right of the screen, then choose the colour in a circular colour picker. The hue and saturation can be adjusted in this way. The selection is confirmed with a dot appearing where the selection was registered and the background changing colour before going back to the interaction screen. Visual feedback on the screen confirms to the user which areas have been touched and with what colour. (Figure 2)



271

272

273

274

275

276277

278 279

280

281

282

283

284

285

297




Figure 2 - VisualTouch Device; a) interface, b) interaction picture

note: Panel A shows the interface presented on the smartphone through which the participants can create/send visual-touch stimuli. Panel B shows an excerpt of the interaction of a couple. On the left, the visual effect on the forearm of the interactant is produced by the use of the smartphone of the interactant on the right (due to a decay effect on the visual and short transmission delay, three red dots can be seen on the screen while there is only one on the smartphone). For a better understanding, short video excerpts are available online.

3.2 Participants

- We recruited cohabiting couples given that people in close relationships use touch more in day-to-
- day life (Heslin & Boss, 1980; Smith & MacLean, 2007) and are able to co-elaborate a common
- understanding of mediated touch (Brown et al., 2009, Park et al., 2013; Price et al., 2022). This
- allowed us to observe many touch behaviours covering a wide range of functions.
- 290 Participants were recruited through word of mouth, amongst friends and friends of colleagues. The
- 291 final sample was composed of five cohabiting couples. None of the participants were colourblind.
- 292 They neither had previously used visual-touch or mediated touch devices, and they had no
- knowledge of mediated touch technologies. (see Table 1).
- With a small-sized sample, we were able to deploy a complex protocol in order to frame close-to-
- 295 natural remote interactions and obtain participants' in-depth perspectives on their use of visual-touch
- in interaction.

Table 1 – Couples of participants

note: each line reports information related to the couples (C1 to C5) involved in our study, with from left to right, the couple code, the age, gender and profession of each partner, the total duration of their interaction, the duration of the interview.

Couple	Participant A			Participant B			Interaction duration	Interviews duration
C1	32 yrs	F	Production assistant	30 yrs	F	Actress	35min	1h21min
C2	28 yrs	F	Designer	30 yrs	M	Engineer	30min	1h12min
C3	28 yrs	F	Unemployed (training in real estate)	28 yrs	M	Business Consultant	21min	1h09min
C4	37 yrs	M	School teacher	30 yrs	M	Dancer	24min	1h04min
C5	29 yrs	F	Speech therapist	30 yrs	M	e-commerce manager	22min	43min

3.3 An interactionist protocol in participants' homes

Drawing from our interactionist theoretical framework, we developed a methodological framework to analyse touch in coherent and close to naturalistic social interactions.

The protocol consisted of three phases: familiarisation, collaborative remembering, and, in the following week, a collective confrontation interview – a technique for analysing human activity. Participants are presented with a video-recording of their activity and encouraged to comment on it (see Figure 3). Between and after the first two phases, participants were given five-minute breaks during which they were able to discuss their use of the device. The first two phases took place at the participants' home. The interviews were conducted remotely via video call.

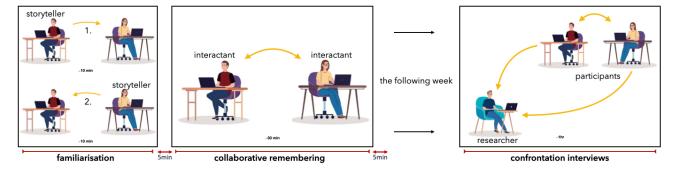


Figure 3 - protocol phases¹

note: each panel represents a phase of the protocol. In the familiarisation phase, participants alternately talk about their story while the non-talking participant can respond through touch. During the collaborative remembering phase, participants can talk freely as they discuss their memories. There are five-minute breaks between the phases (after the familiarisation and after the collaborative remembering) for the participants to talk about their first experience of the device. Participants are interviewed during the following week. Both

¹ The images used in the figure are from Studiogstock and are free of royalties.

319	participants discuss with each other and answer to the researcher's question, the video recording of their
320	interaction being used as a support for remembrance.

- The participants were both equipped with the VisualTouch device (which they were asked to wear on
- 322 their forearm), a laptop and a smartphone to control the touch device. Participant A's phone was
- paired to Participant B's touch device and vice-versa.
- Before the familiarisation phase, the participants were invited to explore the device on themselves
- 325 (controlling the device they wore) for around 5 minutes, so they could grasp how their use of the
- smartphone app affected the perceived stimuli. Then, during their interaction, participants used the
- device in a variety of way by "drawing" different patterns on the smartphone's screen, playing with
- 328 rhythm, changing colour, and supporting a variety of functions (cf. video excerpts online; presented
- in more detail in section 4.)

3.3.1 Familiarisation phase

- 331 The participants were asked to take turns telling their life stories, focusing on highlights and
- positive/negative events. Each participant had a maximum of ten minutes to do so. The listener's
- microphone was switched off. Listeners were encouraged to react to the speaker's story using the
- available modalities (webcam and touch device). The purpose of this phase was for the participants to
- discover the device, to feel more comfortable with being filmed and to explore the use of mediated
- 336 touch in context.

330

337

357

3.3.2 Collaborative Remembering phase

- Collaborative remembering activities occur in everyday life, when people relive shared memories
- 339 (Maswood et al., 2019), hence our choice of this task. Furthermore, the task encourages the
- embodiment of memories with the involvement of co-verbal gestures, glances, etc. and the
- expression and regulation of memories. In this phase, the participants are lead to express and regulate
- their emotions (Alea & Bluck, 2003; Bietti et al., 2016; Bietti & Galiana Castelló, 2013; Kendon,
- 343 1986), which we believed would also encourage the use of social touch.
- Prior to the day of the observation, participants were informed that they would talk about events they
- had experienced together based on related artefacts (e.g., a concert ticket, a museum ticket, a
- photograph, a book, a coffee cup). On the day of the observation, participants alternately presented
- their artefacts and related memories, and then continued to talk around and about these shared events.
- Even though the protocol is structured, the interaction of the participants in this phase was mostly
- free. Once the proceedings of this phase were clearly understood, participants discussed the different
- artefacts until they had nothing to add or wished to skip to the next one autonomously (without the
- researcher asking them to). Furthermore, they often discussed other subjects not related to the
- artefact, and were not forbidden to do so. The primary objective of this task is to be able to observe
- conversations that are natural and rooted in the participants' lives, hence at no time does the
- researcher intervene (even if the participants discuss events not directly related to the artefacts)
- except when directly questioned. During this phase, participants could communicate through all
- modalities (i.e., oral, visual, tactile).

3.3.3 Confrontation interviews: the functions of touch and their co-elaboration

- In the following week, participants were interviewed on the basis of the video recordings of their
- interactions. The time gap between the interaction and the interview was the result of the time needed
- 360 to prepare the video and of the availability of the participants. The principle of self-confrontation
- interviews is to question the participants with respect to traces of their actions (video and audio

- conversation excerpts) in order to access their points of view on what they are doing and assess
- underlying cognitive processes (Mollo & Falzon, 2004; Theureau, 2010). This type of interview has
- been largely used in the fields of psychology and cognitive ergonomics and in various settings
- 365 (Cahour et al., 2016). In dynamic and multimodal settings, such as social interactions in our case, the
- video recording helps mediate remembering as a memory primer (Cahour, Licoppe, & Créno, 2018).
- In order to better grasp the way visual-touch functions are co-elaborated by the participants, we
- 368 conducted collective confrontation interviews allowing for exchanges within the couples about what
- was understood and how. Fostering discussion between participants on their interaction, we were
- 370 able to focus the interviews on the indicators enabling the participants to elaborate these functions in
- interaction.
- Each couple was first asked to recall moments they found particularly salient with regard to their use
- of the VisualTouch device (moments where they thought they mutually understood their use of the
- device particularly well or on the contrary when they thought it did not work), then we displayed the
- excerpts mentioned by the participants. For each excerpt, we invited the participants to take time to
- 376 relive their interaction and describe what was happening. We then used prompts to obtain more
- details about each of the touches, and the communicative functions they associated with them at the
- 378 time, and why. Participants were free to rewatch any moments at any time during the interview.

379 3.4 Data recording

- 380 The participants' computers were connected via a videocall software. The researcher (first author)
- was also connected to the call, in order to record the audio channel. During the interaction, the
- participants were filmed by two cameras (one for each participant). The cameras captured both the
- computer screen, the touch device, and the smartphone. The smartphones screens were also recorded.
- The views of the two cameras, the audio of the video call and the screens of the two smartphones
- were then merged into a single audio-video file, for each couple, to be analysed and presented in
- interviews.

396

387 3.5 Pre-testing the protocol

- We conducted a pilot-study with three couples to test our methodological framework in which we
- demonstrated that it enables the observation of a variety of mediated touch behaviours (Héron et al.,
- 390 2022). We highlighted 12 functions supported by mediated touch.
- Drawing on the dimensions of social interactions proposed by Vion (1992): interaction management,
- 392 meaning making and relationship building (see section 2.4), our categorisation and functions
- descriptions are presented in Table 2. The function previously called "doodle" is considered outside
- of our categorisation in the research described here, as a particular form of touch related to self-touch
- that we call adaptors (Lefebvre, 2008).

note: the table presents the categories of interactions functions proposed by Vion (1992) with which the functions of mediated touch observed by Heron et al. (2022) have been matched. The last column described each function. Adaptors is a term proposed by Lefebvre (2008), corresponds to Doodle-like touches and seats outside the presented dimensions.

Dimensions of functions (Vion, 1992)	Functions of mediated touch (Heron, 2022)	Descriptions of the functions
	Turn-taking	The addressee touches to take the turn.
Interaction	Backchannel (Continuer)	The addressee gives indications to the speaker of their attention
management	Turn-giving	The speaker indicates that their turn is over with a touch.
management	Beat	The speaker produces rhythmic tactile behaviours related to the prosodic structure of the speech, which do not convey any semantic information.
	Emphasis	Speakers tend to emphasise certain words or phrases (mostly strong emotional content) with co-occurring touch behaviours.
Meaning Making	Referring (Understanding)	Speakers touch when determining the object of their interaction sequence. These touches co-occur with deictic word (e.g., "that", "the one on the right") and gestures (e.g., pointing, turning the head), or with implicit content (e.g., participants omitting the end of a story, alluding) and its mutual understanding (e.g., "okay!", "ah!").
	Modulating (Playful interaction & Treading Carefully)	The speaker touches to modulate their speech so that their partner understands it to be playful, ironic or apologetic for instance.
	Positive Affect	Interactants communicate positive affects such as love, tenderness, support.
Relationship maintenance	Closeness	Interactants use the device to maintain a sense of closeness between them. Touching is often explained as mimed caressing.
	Play (Mimicry)	The interactants play with the device. This can be a question-and-answer game with the device, or to repeat the partner's touch.
Adaptors (Doodle)		The interactant uses the device as they would manipulate a pen or a rubber band or scratch themselves for example, mainly while listening to their partners, but also while speaking.

The results bring to light the collaborative processes of elaborating the meaning of touch, since we observed specific ways in which the device was used, depending on the couples concerned, and no clear relations between visual-touch forms and associated functions.

Our present study aims at highlighting these underlying processes of co-elaboration in interaction, as well as the specificity of visual-touch functions. Starting from the functions observed in our pilot-study, we focus on the context indicators produced and noticed by the participants during their interaction to make sense of mediated touch, as well as their degree of mutual understanding.

3.6 Analysis of the confrontation interviews

The interviews were transcribed in their entirety and were first analysed into three levels of discussion. Reading through the transcripts several times, the first author highlighted sections where participants were discussing their use of the device with different degrees of precision: (1) general description of their use of the device or understanding for the entirety of the interaction; (2) broad description of use and understanding within an excerpt; (3) singular visual-touch description, its functions, and understanding.

We then screened the videos of the interactions to find excerpts for each visual-touch described by the participants (level 2 and 3). For that purpose, the video recordings were annotated with Elan software (ELAN, 2022). The recordings were segmented with the protocol phases, then each identified excerpt was annotated (with the timing, duration and colour of the stimuli) and given a name to facilitate future watching and support our understanding of the participants' descriptions. This annotation also helped identify relevant examples for illustration purposes. In total we were able to clearly identify 71 instances of visual-touch behaviours within the videorecorded interactions, based on the participants descriptions in interviews: 37 specific behaviours (level 3) and 34 broad descriptions (level 2), for a total of 71 visual-touch behaviours and associated

functions and indicators. (see Table 3). Information about their general use of the device (level 1) helped us understand the way each couple used the device overall and verbatims are presented in the results in order to illustrate them.

Table 3 – Visual-touch events reported in the interviews

note: the table presents the number of visual-touch event reported during the interviews for each couple (C1 to C5) and matched with the phases of the interaction.

Excerpts	C1	C2	С3	C4	C5	Total
Familiarisation	0	0	0	3	0	3
Memory n°1 A	0	0	0	0	0	0
Memory n°1 B	2	2	3	3	0	9
Memory n°2 A	3	1	4	3	2	13
Memory n°2 B	7	2	4	0	2	16
Memory n°3 A	3	7	2	2	1	14
Memory n°3 B	2	6	2	2	3	16
Total	17	18	15	13	8	71

The analysis of the interviews was conducted mainly on the basis of the highlighted interview transcripts. The coding scheme was elaborated in an interactive way by the four authors of the paper. This iterative process in refining the categories over time aimed for a better reliability of the results. When stabilized, the first author coded the whole corpus on the basis of the elaborated codebook. The first step was to annotate the 71 visual-touch behaviours highlighted. While reading the verbatims multiple times, we were attentive to the expressed functions, the description of the visual-

verbatims multiple times, we were attentive to the expressed functions, the description of the visual-touch characteristics, the touch initiator, the elements supporting the understanding of the functions as expressed by the participants such as reference to the verbal, paraverbal and nonverbal elements, or any other descriptions of the context given by the participants.

In order determine the functions of the visual-touch (RQ1), we merged the categories proposed by Héron et al. (2022) and Vion (1992) (as presented in section 3.5). We were thereby able to categorise visual-touch functions on the basis of the participants descriptions in interview.

The analysis of the indicators used by the participants to co-elaborate the functions (RQ2), followed an inductive approach starting from the four types of indicators: visual-touch cues (characteristics of the sent stimuli), verbal (communication through spoken words), paraverbal (paralinguistic elements of speech such as pitch, volume, lengthening) and nonverbal (elements of communication such as gestures or facial expressions) context.

- Both these analyses were iterative and involved four of the authors of the paper. To keep track of the
- annotations and categorisation overtime, we used an Excel file.
- The final codebooks of the functions and the indicators can be found in the supplementary material
- 453 (cf. supplementary table 1 & 2).
- Concurrently, for each visual-touch behaviour, we determined, when possible, the degree to which
- 455 the elaboration of the function was indeed collaborative in order to answer RQ3. For that purpose,
- drawing from the interviews, as well as the interaction extracts, we noted whether: (1) participants
- discussed the mutual understanding of the functions, (2) the reported behaviour was perceived by
- both interactants, as well as (3) the degree of mutual understanding.

459 4 Results

- We first present the functions of the visual-touch behaviours reported by the participants, then the
- different categories of indicators used by the interactants with contextualised examples. Finally, we
- look at the relation between the shared understanding by the partners and, the reported functions or
- 463 indicators.
- In the following subsections, we illustrate with verbatims the functions highlighted and excerpts of
- 465 the interactions. In the transcripts of the interactions, '.' indicates a pause, '-' a lengthening, '[]' an
- overlap, and '()' gives further paraverbal information. Touch behaviours are represented by—to
- present their occurrence and duration, information regarding their form is added underneath in *italics*
- when necessary.

469

4.1 Functions of visual-touch (RQ1)

- 470 The functions highlighted in Héron et al. (2022) gave us a framework of analysis for categorising
- 471 those mentioned by the participants in the present study. Two additional functions are identified.
- First, we notice the use of the device to communicate negative affect. Second, and more interestingly,
- we highlighted illustrative visual-touches.
- 474 The reported functions are highly dependent on the couple, hinting at specific co-elaboration
- processes. Two couples (C1 and C4) reported mainly positive affect communication functions. Two
- other pairs (C2 and C3) reported mainly illustration functions. For couple C5, one of the participants
- 477 used the device very little (7 times over the whole interaction) for the functions of closeness and
- backchannel, while his partner used the VisualTouch device mainly for its adaptor function and the
- 479 communication of positive affect (cf. figure 4).

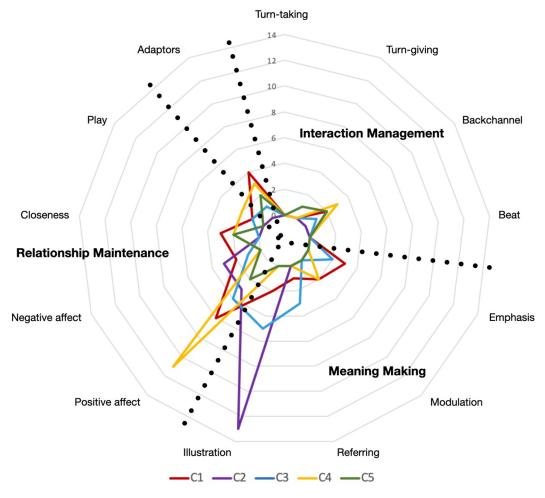


Figure 4 – Visual-touch functions

480 481

482

483

484

485

486

487

488

491

492

493

494

495

496

497

498

note: this graph presents the distribution of the functions across couples (C1 to C5). Each coloured line represents a couple, and each concentric line represents the number of reported functions from 0 (the most central line) to 14 (the outer line). The three dimensions of functions are superimposed onto the graph.

The *interaction management* category of functions is the least mentioned in the interviews. This is not surprising, since these behaviours are mostly performed unconsciously, similarly to what we observed in Héron et al. (2022). The participants do, however, report two of the functions highlighted previously: Backchannel and Turn-giving.

489 In terms of *meaning making*, the participants reported functions of Emphasis, Modulation, Referring, 490 and the newly highlighted function of Illustration – the visual-touches illustrate concepts, scenes or emotions related to the stories.

As regards the functions of *relationship maintenance*, the same functions as in the pilot-study were identified. However, in this study, participants reported the communication of negative affect directed towards the partner or to the events discussed.

Adaptors are clearly identified by the participants, who associate them with doodling while listening on the phone for example, as well as a way to mitigate stress relative to the experimental setting or their relived memories. These self-oriented behaviours were numerous, and the context helped the interactants to understand the orientation of the visual-touch, as we will see in the following section.

499 From indicators to the co-elaboration of visual-touch functions (RQ1 & RQ2) 4.2

500 In this section, we present the indicators as highlighted in the interviews. Following our research 501 questions, we are interested in two types of elements involved in the elaboration of the functions in interaction: (1) the characteristics of visual-touch behaviours (tactile and visual) and (2) the 502

503 interactional context indicators (verbal, para-verbal and non-verbal content).

504 The following two subsections present these elements (summarised in Table 4).

Table 4 – Prevalence of the indicators reported by the participants

note: the table presents the number of indicators reported by each couple (C1 to C5) and categorised in consequence, the characteristics of the stimuli (tactile and visual cues), the interaction context (verbal, paraverbal and nonverbal elements).

INDICATORS		C1	C2	C3	C4	C5	Total
TACTILE	pattern		1	3	1		4
TACTILE	cadence	2	8		6	1	17
VISUAL	colour	3	4	2	3		12
VISUAL	illustrative aspects	3	4	2			9
VERBAL	explication	1	4	2	1	1	9
VEKDAL	theme	9	16	7	10		42
	alignment &		1				1
PARAVERBAL	prosody		1				
PAKAVEKDAL	interaction role	1		1	3	5	10
	interaction time			1		1	2
	gaze	2			4	1	7
NONVERBAL	facial expression	1			1		2
	mimicry	1		2	2	1	6

509 510

505

506

507

508

4.2.1 Tactile indicators

511 Patterns

The couples explain their use of the device using different patterns. They noted the distinction 512

between dots and lines. Some also specified the direction of these lines during the interviews (e.g.,

514 upwards, downwards).

515

513

C2

I don't know why: but it must be the lockdown and all but I rea: lly want to go have a walk A_1 green upward stroke green upward stroke green upward stroke

 B_1 green upward strokes

Interview excerpt

A - I noticed that when I was talking, sometimes in relation with my enthusiasm I slide my fingers from the bottom to the top multiple times.

B- I didn't perceive it.

C4

 A_1 Because I was asthmatic and: I went to cures: to unclog my lungs

 B_1

horizontal stroke

Interview excerpt

B - I think that **when I draw a line** like that [draws a horizontal line with his finger] **it was to express compassion**. Otherwise, when I poke like that [pokes in the air] it was, in my head, it was just to say "it's okay, I'm here" more like encouraging.

- In these two examples, the indicators reported by each participant regarding the form or direction of
- 517 the visual-touches were not discussed within the couples in interviews. Only one of the interactants
- explained how they conceived the tactile aspect of their visual-touches. We assume that this is
- because patterns are not perceived easily. We did not notice any evidence of mutual understanding or
- 520 misunderstanding.
- 521 Cadence
- As three couples (C1, C2, C4) mentioned, what was mostly perceived was the rhythm, the cadence of
- 523 the touches. For the participants, it was a question of discriminating between the haste and frequency
- of the touches. They distinguish slow, continuous touches and repeated taps of varying speed for
- instance, rather than their direction or form.
 - A Because you were more in something soft [draw slow curves in the air) and I was more like [draw something hectic in the air]
 - B It was not the same intensity, the same intent.
 - C2 B When we talked about being lost. We were more in something continuous with our fingers rather than dots.
 - C4 B For me it was more the cadence, between the lines and fast repetition or a small dot.

526 **4.2.2 Visual indicators**

- 527 The colours
- 528 Couples elaborated thoroughly about their choices of colour in the interaction (for 30 behaviours out
- 529 of 71).
- In couple C1 and C2, each partner carefully considered the colour choice when using the device for
- most cases. In couple C3 and C4, only one of them considered the colour with a colour code in mind.
- In addition to the illustrative nature of colours in describing physical aspects of the story (e.g., yellow
- for the sun, green for the trees) which we will present further down, participants report familiar
- emotional associations. For instance, red represents love and passion, but also excitement, tension,
- negation, and danger; blue represents calm, well-being, appeasement and even sadness; green is
- associated with hope; yellow is associated with gentleness and happiness.

537

 $\begin{array}{c} \textbf{C3} \\ \textbf{A_1} \\ \hline & \textbf{blue rubbing} \end{array} \quad \begin{array}{c} \textbf{blue line} \\ \end{array}$

B₁ I could have chosen any plant (laugh) But ar: I thought It was a funny symbol because ar:

[colour: green]

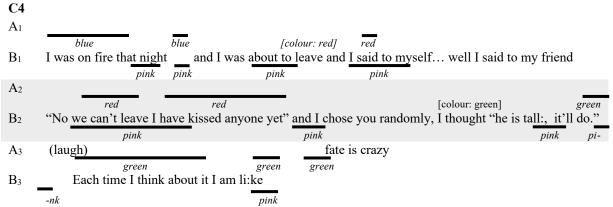
 A_2

B₂ So I'm sending you lots of green stuff.

green

Interview excerpt

- A- You thought of a plant.
- B Yes, that's what it was, plus we'd talked about that before about the choice of colours and the symbolism. And the connotations behind them, and **green means hope**. And also because I like this colour (laughs). And the main reason is what you say A, it's because it's a green plant.
- The interview excerpt of above illustrates how the participants try to associate colours to culturally
- accepted meanings (the participants looked at the significations of colours during the first break).
- Relying on culturally shared signification is however not always pertinent as colours often carries
- multiple significations. In the current matter, A only think about the relation to the plant and not to
- 542 hope as B suggests.
- The other partners of C3 and C4, explain being more spontaneous and driven by their liking of the
- colour. Their choices were guided by broad principles: bright, dark or pastel colours depending on
- 545 the situation; without settling on a particular colour.



Interview excerpt

A – The device was to show 'ah I'm frustrated' because this moment is something we've shared and now we can't be together to experience it, to talk about it [...] I didn't want pastel colours, I wanted real colours, bright colours that showed joy.

- B-I mean, the more I told the story, the more there was this slightly frenetic and exciting thing about the story, and the more I used the device. I see I'm back in pink.
- Colour is only accessible through the visual modality. However, three couples (C1, C3, C4) reported
- looking at the device very little and therefore not paying attention to the colour they received (even
- 548 though, they were deliberate with their use of colour). This might explain why the colour choices
- when used outside of illustrative touches are rarely discussed.
 - C1 B What I've noticed is that we don't look at the device very much. At the same time, you don't usually look at your arm.
 - A We do look at the screen more.
 - C3 B Well, generally speaking, I wasn't really looking at the device.
 - B It's true that I didn't look at the colours very much. And in any case, it wasn't strong enough to dazzle me. I mean, could I see that it was changing colour without looking at it?
- 550 Illustrative aspects of visual-touches
- 551 Some participants produced more complex drawings. These illustrative aspects can directly
- participate in the construction of the meaning. Couples C1, C2 and C3 sought to reproduce the

553 physical or conceptual characteristics of their story, as we saw above. Participants also mentioned

drawing hearts to convey affection. 554

C3

 A_1 I like to watch the video because we can see us Thinking that at this time we weren't together yet

 B_1

[colour: white] It's nice to have that immortalised A_2

white form in the middle

 B_2

[colour: orange] orange lines at the bottom

[colour: red] red lines at the bottom

B – I remember what I wanted to do. There was a space rocket [in the concert] so I was drawing it with

A – I thought he was having fun. That he was drawing zigzags.

555 Most of the time the use of drawings is understood by the participants and contributes to the

understanding of the visual-touch behaviours. In this case, however, the participant thinks her partner 556

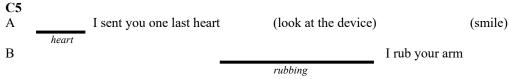
is only playing with the device. 557

4.2.3 The verbal indicators

- 559 As the uses of visual-touch take place in a verbal interaction, it seems obvious that the verbal content
- 560 will play a role in the elaboration of functions.
- **Explication** 561

558

- 562 The simplest way for couples to understand their use of the device is to verbalise their action. It
- 563 enables partners to pay closer attention to the stimuli, or specify the function they wish to associate
- with it. In some cases, this helps establish a code that can be reused later on. 564



Interview excerpt

B – By the end I stroke her arms and I say it "I stroke your arm"

- 565 In the example, A looks at the device trying to understand what is happening. B then clarifies his
- 566 action. The elaboration is completed with the smile of participant A, acknowledging her
- understanding. 567
- 568 Explications have been reported by all the couples to some extent (explication of the form, the
- 569 function or both.)
 - A Yes, we talked about it at the beginning during the familiarisation phase. And I told him "did you noticed when I did that to comfort you? Something soft as a caress on the arm?" So to reuse it I thought he would understand.
 - C3 B At some point I say "I send you loads of green".
 - C4 B I said "I will choose red because we are talking about love".

570 571	Looking at the "pauses" between protocol phases, we are able to highlight further aspects of explicit grounding. This could relate to the way they used the devices in general,
	B – I was writing little words A – But because you couldn't look at the device. Because I was sending you things. B – No I wasn't looking A - Look [draws a heart] B – You drew a heart! No I didn't look at this. I looked at you.
572	question their partner's perception about the visual-touch stimuli,
	A - Did it bore you when I was touching you like this all the time? [] B - No, I got bored when you stopped (laughs). A - I realised that sometimes you called me to order.
573	test the limits and possibilities of the system,
	C2 A - And how hard does it hit? B - No, it's not like a piano where there's sensitivity. The phone screen would have to be able to pick up the force. And the frequency? I mean, here [touch] do you feel a lot?
574	or, as we have just seen, explain a specific code.
	C3 B - You see, blue is more about calm, red is more about tenderness, I think I wanted to use yellow for youth and green also for hope.
575	
576	Theme and memory
577 578	Beyond mere explications, the verbal content linked to memory enables the couple to understand the functions (C1, C2, C3, C4). The importance of the theme of discussion is the most reported indicators
579 580	(42 out of 71 behaviours). Touch can then act as an alert, allowing them to pay attention to the context at emotionally charged moments or to other para-verbal elements of the interaction that we
581	present later. In this regard, as they are recalling shared events, prior knowledge of these events
582	makes it easier for the couples to co-elaborate the functions.
	C1
	A ₁
	B ₁ You touched my forehead to remove something. So I felt your hands. Oh my! Your hands were warm!
	Interview excerpt A – It was when I think we had felt something strong. The both of us, we would send some little spikes to notify. B – It was always the strong moments.

A – it was to express excitement, adrenaline.
B – Excitement, adrenaline and tension. The tension between us.

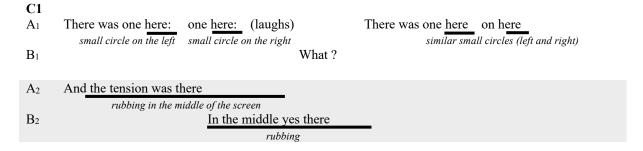
- In this interview excerpt, participants are discussing the way visual-touch was used when they were
- talking about emotionally-charged events.
- As most participant recall, the understanding of the visual-touch is tied to the context of the
- interaction. It helps place emphasis on what already lies in the context.
 - C4 B Each time it was like in my brain. Each time it vibrated I thought "ah look at his emotion because it's that one he tries to communicate". It was more like a notification.

587 **4.2.4 Paraverbal indicators**

- Aside from what participants are discussing, several paraverbal indicators help the participants
- 589 understand visual-touch.
- 590 Alignment and prosody
- One of the participants in C2 wilfully aligned the rhythm of the visual-touch and the rhythm of his
- speech, so that his partner was attentive to the form and function.

Interview excerpt

- B The little thing in an ensemble.
- A Yes I'd been paying attention, you see it was a little red dot and the white thing and **then it really follows the rhythm of your voice**.
- B Yes, that's what I was going to say, it's just that when I said it I slowed down, but I wanted to synchronise it more or less with what I was saying, so that it would be understandable because it was important to me that you understood that moving in wasn't a negative memory, even if I'd said that I didn't want it to create any misunderstanding.
- In this example, the participants specifically discuss the role played by the alignment between the prosody and the touch patterns of B in the understanding of the illustration. The other couples were not explicit about alignment and their prosody. Though, we are able to identify similar alignments
- within the reported visual-touch, especially with C1.



- Here, we see how A synchronises her touch in space and time with the words "here". With regards to
- the elaboration of meaning we also notice the repetition of this sequence, following B's interrogation,

- as part of a grounding process. Theses alignments between the deictic words "here" and the small
- 600 circles drawn by A, while not mentioned in interview, help for the understanding of the illustration
- functions.
- Otherwise, the most common alignments are observed when the participants are laughing and using
- the device simultaneously, in a way serving emotional emphasis purposes.
- 604 Interaction: role and time
- Participants evoke how they used the device differently whether they were speakers or listeners (C1,
- 606 C3, C4, C5). This is often related to functions such as backchannels and adaptors.
 - C1 A Sometimes you use it, but to play. Like a child [...] I was saying something, she listens and
 - B But I listen, but I listen
 - A For example, I was cleaning my laptop and **you were using the screen in front of you to do it**. I don't think that was in response to anything I was saying.
 - B No, it wasn't in response, it's as if I've got a rubber band in my hand, well it turns in my hand, a little stress thing. I don't know if it's stress because I wasn't stressed.
- Another aspect of the interaction is the timing of the touch. In that regard, participants only evoke
- 608 how touch was used as closure (C3 and C5).
 - A Well, I think I was trying to convey the reactions you'd normally have in a conversation, but through touch, and I was trying to respond to him as I would normally respond to him, but through touch. [...] we made a lot of hearts at the end, as if you were on the phone and you were saying kiss or something. Sorry, I can't find the right words.
 - B-[...] At the end of the text message, it was almost the last word, the last piece of information we sent. The heart. Because on the phone that can be the case too.

609 **4.2.5 Nonverbal indicators**

- To conclude, participants evoke the role played by nonverbal indicators, such as gaze direction and
- facial expression in the understanding of meaning.
- 612 Gaze & facial expression
- The participants (C1, C4, C5) are particularly interested in the orientation of their partner's gaze in
- order to determine the orientation of the touch (e.g., communication or adaptor). They also make the
- link between their partner's facial expressions and the perceived touches.
 - B I don't know, I think it's a bit of both, because when I say things like that I often cross my eyes and look a bit shy. So this gesture may be a bit about shyness. I'm not sure I want to caress her, it's more for me.
 - A Yeah, I think so. And I remember at the time I didn't really know why she was using the device and I didn't respond, I just listened. It was a good memory and all.
 - C4 B No, because I can see that the times when I want to communicate something are the times when I'm looking at him.
 - B Tenderness, yes, especially at the end, but it's also helped by the camera, because **she's looking at** me a bit like that [with tenderness] and **she's also using the device at the same time**. And that's when I respond to her. It's the whole thing, not just the device.

- In these examples, we see how gaze and facial expression help, in association with other indicators
- such as the theme, to understand the functions.
- 618 Unconscious Visual-Touch Mimicry
- Finally, participants (C1, C2, C3, C4) noted, often without being aware of it during the interaction,
- 620 that they aligned their choice of colour, the rhythm, and the pattern of the touches. Not surprisingly
- mimicry was not limited to the tactile aspects of the visual-touches but also to their visual
- characteristics. In fact, we observe several cases where they used very similar colours without
- realising it before our interviews, or where the interactants produced the same type of movement,
- sometimes to the point of being identical.
 - C1 A I chose blue and you used a light blue at that moment too
 - B Yes, but I don't know if I saw that you changed the colour.
 - C3 A We noticed that we do exactly the same patterns again, and at the end it was very close in terms of colours. But we couldn't say why.
- We assume that these alignments also helped to facilitate the sharing of representations between the
- interactants, as expressed by one of the participants in pair C2 regarding the similar use of illustrative
- elements they had at the beginning of the extract.
 - C2 B Yes me too. It was a little like I found a congruence between what I was doing and what I received, so it confirmed that there was something in common.
- Here, the perception of congruent visual-touches played a role in the grounding processes.
- 629 4.3 Degree of mutual understanding (RQ3)
- As mentioned in our analysis and noticed in the examples presented above, the interactants did not
- always understand each other. Even while discussing their exchange in interviews, they did not agree
- on every function of the produced and perceived visual-touches.
- For each reported visual-touch behaviour, we identified to what extent there was mutual
- understanding, on the basis of the interaction and of the interview. Figure 5 presents the different
- degree of mutual understanding: (1) no evidence², (2) the receiver did not perceive the visual-touch,
- 636 (3) the receiver perceived the visual-touch but did not understand it, (4) the receiver perceived the
- visual-touch but understood it differently to the sender's intent, and (5) the two interactants share the
- same understanding of the touch.

 $^{^{2}}$ In 18 cases, there is no clear evidence of mutual understanding or misunderstanding, neither in the interaction itself or in the interview.

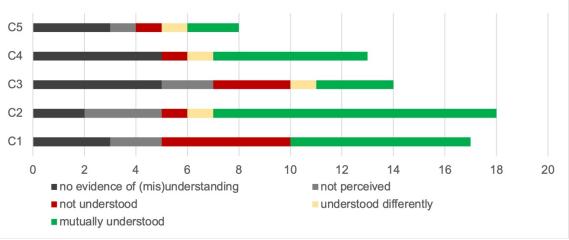


Figure 5 - Mutual understanding of the visual-touches

note: This graph illustrates the mutual understanding levels. Each couple (C1 to C5) is represented on a line and from left to right is presented the number of visual-touch behaviours which are: discussed but no evidence of understanding or misunderstanding is accessible, not perceived by the receiver, not understood by the receiver, understood differently from the sender intention, or mutually understood.

First, plotting the mutual understanding degrees on the timeline of the interactions, we hoped to observe higher degree of shared understanding by the end of the interaction, with regards to the construction of common ground and routinisation processes as suggested by our theoretical framework. However as presented in Figure 6, we see no such progression, which might be explained by the relatively short duration of the collaborative remembering phase.

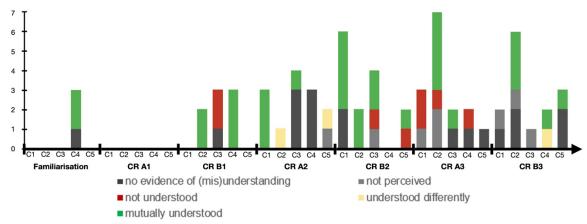


Figure 6- Mutual understanding evolution over the course of the interactions note: the figure presents the mutual understanding of the visual-touch behaviours distributed across the interaction phases for each the couple (C1 to C5), from the familiarisation to the last memory of participants B (CR B3: Third memory of participants B in the Collaborative Remembering phase).

Trying to correlate the degree of mutual understanding to the functions or the indicators reported by the participants, we first notice that the most understood visual-touch behaviours are those used to illustrate the related stories ('illustration') as well as those communicating 'positive affects'. Both these functions are also the most reported, hence we can assume that participants tend to mention moments when they think they understood each other better.

In a similar manner, some indicators are more often associated with mutual understanding. *Theme* and *Colours* show the higher number of reported indicators associated with mutually understood

- behaviours, however those are also the two most reported indicators. *Explication* and *Illustrative*
- aspects on the other hand, not reported as much, are highly associated to mutual understanding.
- As the co-elaboration process is multifactorial, the indicators are used as a body of cues helping in
- the elaboration of the functions. Hence, we assume that the more indicators considered, the better the
- mutual understanding. For instance, the three couples who understood each other best (C1, C2 and
- 667 C4) were also those who reported using the greatest number of elements (cf. Table 4 & Figure 5).

5 Discussion

668

- Following an interactionist approach to study how visual-touch is used in distant verbal interactions,
- we are able to answer two of our research questions related to the specificity of visual-touch in the
- elaboration of the functions (RQ1) and to the indicators considered by interactants to attribute
- functions to visual-touch (RQ2). We are also partially able to answer our question related to the
- extent of mutual understanding (RQ3).
- The three following subsections (5.1, 5.2 and 5.3) discuss our results related to these questions.

5.1 The specificity of visual-touch functions (RQ1)

- Our results highlight 13 functions of visual-touch, 11 of which were previously identified by Héron
- et al. (2022). Here we go a step further by classifying these uses of the VisualTouch device with
- 678 regards to dimensions of functions of verbal interaction (Vion, 1992): *interaction management*,
- 679 meaning making and relationship building; and by investigating the visual aspects of this specific
- case of mediated social touch.
- A specificity of mediated touch and more specifically of visual-touch is that we observe a
- redistribution of the functions over interaction modalities compared to actual touch. In the following
- subsections, we discuss each dimension of functions and the observed redistributions.
- 684 Interaction management
- Only a few instances of *backchannel* and *turn-giving* are reported in our results. These behaviours –
- which can be explained as the low-level automatic processes mentioned in the interactive alignment
- 687 model (Garrod & Pickering, 2009) allow for fluid dialogues and are very often subconsciously
- accomplished. Hence, it is not surprising that our participants did not mention many functions of this
- category, as previously observed by Héron et al. (2022).
- In face to face interaction, these functions are mostly supported by other para- and nonverbal
- behaviours such as glances and co-verbal gestures (Jokinen et al., 2010; Wagner et al., 2014) or
- 692 pointing gestures (Mondada, 2004).
- 693 Relationship building and maintenance
- In our study, we identify functions that have already been reported (for both mediated and actual
- touch) such as the communication of positive and negative affects (Hertenstein et al., 2006, 2009;
- Huisman, 2017; Jones & Yarbrough, 1985; van Erp & Toet, 2015). In addition, while we did not
- 697 evaluate the feeling of presence, we observed a *play* function (where participants are having fun with
- the device) sometimes called *mimicry* (e.g., Chang et al., 2002) which we believe helps the feeling of
- 699 connectedness. In our work, mimicry was reported and observed with the visual-touch rhythm,
- patterns, as well as in the choice of colours. Research indicates that mimicry is closely related to
- social influence (Bailenson & Yee, 2005) and group membership (Bourgeois & Hess, 2008).

702 Meaning-making

- 703 Our results indicate that visual-touches support many functions associated with the interpretation of
- 704 meaning previously highlighted in the literature. *Emphasis*, which allows participants to highlight 705 certain parts of their utterances, was also observed by Chang et al. (2002) for mediated touch. The
- 706 functions of modulation – to alter the tone of utterances – referring – for the interactants to clarify the
- 707 objects of the exchange – have already been partially highlighted in face-to-face interaction by Jones
- and Yarbrough (1985) with "playful touch" and "reference to appearance", respectivly. Our results 708
- 709
- highlight a new function of mediated-touch, illustration, which occurrs through iconic gestures in
- face-to-face interactions (McNeill, 1992). This transfer of functions is not limited to illustration. For 710
- 711 instance, in co-presence, *emphasis* is mostly supported by co-verbal gestures (Bull & Connelly, 1985;
- 712 Jokinen et al., 2010; Wagner et al., 2014) and intonations (Arons, 1994; Ladd & Morton, 1997),
- 713 while referring is mostly achieved through deictic gestures (Lefebvre, 2008), and modulation with
- 714 prosodic elements (e.g., ironic tone).

715 A redistribution of the functions over modalities

- 716 The several transfers of functions to visual-touch that we observe in mediated communication could
- 717 have at least three explanations. First, the limitations of video calls which do not necessarily
- guarantee a good understanding of who is speaking (e.g., overlap) and what is being referred to, 718
- 719 create difficulty in identifying the orientation of gazes and co-verbal gestures (Bitti & Garotti, 2011;
- 720 Olson & Olson, 2000). In mediated contexts, gestures are reduced (Lefvebre, 2008). Indeed, in our
- 721 study participants did not mention co-verbal gestures. Looking at the video, participants did not
- produce many gestures and when they did, they were mostly not visible through the webcam. In 722
- 723 addition, potential discomfort associated with wearing the device could explain the limited gestures
- 724 (two participants talked about the weight of the device and one indicated that the device was
- 725 sometimes limiting in terms of movements). Second, the differences of properties between actual and
- 726 visual-touch could explain these transfers of functions, as the specificity of visual-touch is the visual
- 727 dimension enabling people to illustrate physical features, emotions, or other concepts, related to their
- 728 current narrative. Third, the mere participation in the experiment could also contribute to increased
- 729 use of VisualTouch. While we aimed at naturalistic interactions, knowing the aim of the study
- 730 (explore the use of a mediated touch device), as well as the novelty effect, could explain participants'
- 731 dedication to use the device thoroughly.

5.2 The visual-touch characteristics in the determination of functions (RQ1 & RQ2)

- 733 While the visual modality was originally thought to increase the perceived accuracy of the tactile
- 734 stimuli, our results indicate some form of autonomy. Participants talk about the colour they send, as
- if the tactile aspects were not present: "I send you some green". They also report using a colour code 735
- 736 and drawing (not just for illustration) precise forms. Research suggests that the frequent occurrence
- of complex iconic gestures and numerous pointing gestures are associated with the introduction of 737
- novel components of the discourse (Levy & McNeill, 1992; Parrill, 2010), hence we can assume that 738
- 739 they are closely related to the construction of common ground. Indeed, there are accounts of the
- 740 cross-modal relationship between the semantic and gestural modalities in speech coordination
- 741 (Rasenberg et al., 2022) and the priming effect (Yap et al., 2011) for instance. We can say that the
- illustrative aspects of the visual-touch behaviours actively participate in the elaboration of the 742
- 743 understanding of the functions. However, from the receiver perspective, participants did not seem to
- 744 always pay much attention to visual aspects and were more concerned about the cadence, the rhythm
- 745 of the touch.

732

- Besides illustrative aspects of visual touch, the choice of colour was largely commented on by our
- participants, with results diverging from what laboratory studies report. In the literature, blue is often
- associated with positive affects and red with negative affects (Suk & Irtel, 2008; Valdez &
- Mehrabian, 1994; Wilms & Oberfeld, 2018; Zhang et al., 2019). Our results show that red can also be
- positive when associated with love and passion, while blue can be linked to sadness. Similarly, the
- 751 relation between touch forms and their valence will vary depending on situations. Results from a
- limited context setting should be taken with caution, as recent research on actual touch suggests that
- 753 the physical characteristics play little role in the determination of positive touch experience (Sailer et
- 754 al., 2024).
- As hypothesised in our framework, we consider that the context is responsible for meaning shifts.
- Our study is concerned with the functions of mediated touch in social interaction, so it is not
- surprising that a meaning associated with a stimulus with no context is re-evaluated during the
- 758 interaction in relation to the context. In short, apart from the illustration function, the visual aspects
- do not matter much, as also suggested by our results.
- 760 These observations could lead to rethinking the design of the VisualTouch device. Previous research
- indicates that congruent visual-touch patterns (i.e., identical for visual and tactile cues) lead to a
- wider emotional communication in comparison to tactile cues alone (Zhang et al., 2019). However,
- here we note that in interaction, participants do not often take into account the visual pattern as they
- are looking at their partner, and that the perception of the cadence and broad patterns of the touch and
- colours are sufficient in combination with the interactional context and the knowledge of shared
- memories.

767

777

5.3 The role of the interactional context (RQ2)

- Several studies point out the critical role of the context for social touch functions, in co-present
- 769 (Jones & Yarbrough, 1985) or distant/mediated interactions (Price et al., 2022). Our results help to
- understand how participants attribute meanings to the visual-touch they produce and receive by
- considering the interactional context. Not surprisingly, the indicators reported by the participants
- comprise verbal, para-verbal and non-verbal behaviours, as the context is key to determining the
- relation between forms and meanings (Rasenberg, Özyürek & Dingemanse, 2020). Our results
- reaffirm the ability of *grounding* and *interactive alignment* theories to highlight the explicit and
- implicit negotiation processes deployed by interactants to co-construct mediated-touch functions in
- interaction.

5.3.1 The verbal material

- The theme of the sequences and the participants' shared knowledge of memories contribute to the
- construction of functions by drawing on their common ground. Price et al. (2022) notably highlight
- that close friends, family and partners developed idiosyncratic meanings on associations with the
- touch characteristics and their shared touch histories. The common knowledge of their relationship is
- key for both the sender and receiver. The interactants also make explicit their use of the device. They
- key for both the sender and receiver. The interactants also make expired their use of the device. They
- announce the sending of certain colours and lines or specify the function they attribute to them. This
- directly echoes the principle of least collaborative effort set out in *grounding* theory: from a
- 785 collaborative point of view, it is easier to provide clarification when a statement seems unclear rather
- 786 than waiting for the interactant to ask for clarification (Clark & Brennan, 1991; Clark & Wilkes-
- Gibbs, 1986). Sometimes this is done before or after the repeated use of a form of touch. We also
- note the use of pauses to discuss the use of the device, understand their physical possibilities and
- 789 determine codes.

5.3.2 The para-and non-verbal material

790

805

- 791 Automatic or conscious intermodal alignments further support the link between the verbal modality
- and the occurrence of visual-touch. Interestingly, we observed a mostly unconscious process being
- used deliberately by a participant to emphasise verbal content. From an interactive alignment
- perspective, these oftentimes unconscious alignments play a role in the forthcoming mutual
- understanding. The literature also reports alignments both within and across modalities (e.g., speech
- or gestures) and amongst interactants (Kimbara, 2008; Louwerse et al., 2012; Tabensky, 2001; Holler
- Wilkin, 2011) in line with the interactive alignment model suggesting the interrelation between
- 798 modalities (Pickering & Garrod, 2004). More importantly behavioural alignments are associated with
- 799 successful communications (Fay et al., 2018) and gestural co-construction (Oben & Brône, 2016).
- Non-verbal behaviours such as facial expressions also play a part in the construction of functions, as
- do the glances that allow us to understand the orientation of the touches (i.e., communicative or
- 802 adaptive functions). Participants also report alignments in colour choices and in certain touch shape
- characteristics, although they are not always aware of them. It is likely that these alignments promote
- the understanding of touches and therefore participate in the co-elaboration of meaning.

5.4 The co-elaboration process and mutual understanding (RQ3)

- Park et al. (2013) showed that over a long period of time participants stabilised the form-function
- relation for a few meanings as would be the case for idiomatic expressions.
- 808 In our studies, participants came up with various functions for the device. The visual-touch forms and
- their associated functions were context-specific and each couple relied upon different characteristics
- of the stimuli (colour, pattern, duration, rhythm, etc.) to co-elaborate meaning. For instance,
- participant A of C2 explicitly associated the context (something sad or difficult) and the touch-form
- 812 (a slow white stroke) with a function of comforting, which she re-used in the interaction. This can be
- 813 explained from the point of view of common ground (Clark & Schaefer, 1989), as well as the concept
- of routinisation proposed by the interactive alignment model (Pickering & Garrod, 2004). Over the
- course of the interaction, co-activations of different forms and functions of touch, and processes of
- 816 explicit negotiation, can eventually lead to the formation of more durable form-function associations,
- i.e., the construction of a specific common frame of reference for each couple.
- The consideration given to the different indicators and the dynamics of the interaction inevitably
- leads to different degrees of mutual understanding. Our results in that regard are not completely
- 820 conclusive. On the one hand, certain indicators, such as Theme, Colours, Illustrative aspects, and
- 821 Explication, are associated with a higher degree of mutual understanding. On the other hand, it seems
- that participants who mentioned more indicators of visual-touch characteristics, the verbal, para- and
- 823 non-verbal context, better understand each other. Throughout the presentation of our results, we
- specified, when possible, how mutual understanding was achieved. What stands out is the dynamic
- and factorial aspect of the co-elaboration process regarding the indicators reported. They are
- 826 combined to participate in the construction of meaning.
- Our results report several cases of misunderstanding or incomplete understanding. In those cases, we
- 828 could consider that the interactants reached a common ground sufficient for the continuation of the
- interaction but did not fully reach mutual understanding. As Cherubini and colleagues (2005) pointed
- out, grounding at the utterance level is not equivalent to mutual understanding. Drawing from the
- cognitive environment concept (Wilson & Sperber, 1995), they stress that it is not because common
- ground is achieved that people share understanding, only that they are able to do so.

833 In the interviews, we noted cases where participants tried to rely on what they believed to be

culturally shared meanings (be it for colours or patterns). These are instances of perspective taking –

participants "considering how a given utterance would be likely to be interpreted by the receiver"

836 (Micklos & Woensdregt, 2023). Though relying on cultural aspects was not always successful

because of the nonunivocal relation between form and function, and interactants associated different

meanings to the visual-touches. From the receiver perspective, the assumed intention of the toucher

or the purpose of the touch received plays an important role in how it is interpreted (Sailer & Leknes,

840 2022; Sailer, 2024). Relying on the already developed common ground appears to be one of the most

important factors for the successful achievement of the co-elaboration of meaning, as suggested by

our results, participants frequently mentioning the importance of theme and shared knowledge about

the memory. Oben and Brône (2016), for instance, emphasise the importance of the historical

perspective of grounding as their results suggest that lexical and gestural alignments cannot solely be

explained by interactive alignment. The relationship of our participants might have played a crucial

role in mutual understanding. We indeed observe higher degree of mutual understanding for

participants reporting more consideration of the Theme indicator – which is associated with the

theme of the story and its shared knowledge.

6 Limitations

834

849

- 850 Even though our work aimed to highlight the functions of the visual-touches and the indicators used
- by the interactants to co-elaborate these functions was mostly achieved, some limitations are worth
- noting, on the basis of which we can propose perspectives for future research.
- One limitation is the participant selection. We developed a complex protocol for in-depth analysis
- and selected a limited number of participants, making generalisation difficult. Additionally, we
- focused exclusively on cohabiting couples to observe a wide range of visual-touch behaviours, which
- restricted diversity of our population. Whereas previous research indicates the importance of
- relationship quality on the perception of social touch (Jakubiak, 2022; Sailer et al., 2024), we only
- recorded the duration (3 to 6 years) of relationships, without assessing their quality. While our aim
- was to explore the interactional context factors influencing the functions of visual-touch, evaluating
- the quality of relationships could have provided valuable insights. Future research should consider a
- more diverse participant pool in terms of relationship types, age, professional backgrounds, living
- 862 environments (as all participants were upper-middle-class residents near Paris), and digital literacy
- (which we did not assess in this study).
- Another limitation is the study's time frame. Our interactionist approach emphasises that meaning is
- collaboratively constructed over time, yet the brief nature of the interactions in our study did not
- allow us to evaluate long-term negotiation processes. We plan to conduct a longitudinal study with a
- broader participant base to better understand visual-touch in technology-mediated interactions.
- To conclude, we noted limitations related to the devices used for visual-touch. Social touch is a
- complex phenomenon that consists of "more than tactile stimulation alone, and is accompanied by a
- rich set of multimodal cues" (p.15, Ipakchian Askari et al., 2022). Thus, the design of the device may
- influence interactant behaviours, as evidenced by the frequent use of illustrations and colours in our
- study. Moreover, we observed minor delays in touch stimuli transmission and video calls, though
- participants did not report any noticeable delays. Future research should explore the impact of these
- delays on meaning co-elaboration, particularly as participants navigate the interactional context for
- mutual understanding.

876 7 Conclusion

- 877 In our study, five couples each interacted during a 1-hour session at their homes. The interactions
- were realised though video call with the addition of a visual-touch device enabling participants to
- 879 enrich their communication. We conducted confrontation interviews with each couple using the video
- recordings of their interactions. We investigated the functions associated to the visual-touches and
- the processes by which these meanings were created and understood. Our aim was to understand *how*
- the functions of visual-touch emerge in social interaction.
- With our results we are able to answer our first research question regarding the specificity of visual-
- touch in interaction (RQ1) as we show that (1) visual-touch enables a variety of functions with some
- specific to the visual aspect of the device and (2) that these functions are redistributed from the
- modalities of communication onto the visual touch channel. We also described (3) the verbal,
- paraverbal and non-verbal context indicators considered by the interactants to elaborate the functions
- of visual-touches, thus answering our second research question (RQ2). We partially answer our third
- research question (RQ3) by highlighting the (4) multifactorial and dynamic aspects of the co-
- 890 elaboration process, meaning that the presence of indicators and grounding do not always lead to
- mutual understanding. Nevertheless, we lack a complete understanding of this dynamic process,
- which we wish to explore further in a future study through the fine-grained analysis of the
- interactions. Contrary to what was expected with our theoretical framework, we did not observe
- 894 increasingly higher degree of mutual understanding over time. However, with common ground
- building and routinization in relation with interactive alignments we should observe more
- convergence in the relation between forms and meanings (Galantucci, 2012; Oben & Brône, 2016;
- Fay et al., 2018) and therefore a higher degree of mutual understanding. This could be explained by
- the short duration of the collaborative remembering phase (one hour) and its varied thematic context,
- which did not give the opportunity to the participants to converge on routinised form and function
- 900 relationships consistently. In the future, we wish to explore the use of visual-touch in naturalistic
- 901 settings over longer periods of time.
- 902 Our study offers a twofold original contribution. Firstly, we highlighted an Illustration function in
- mediated touch, akin to what is seen in co-speech gestures during face-to-face interactions, which has
- not been previously associated with touch. Secondly, we demonstrated the interconnectedness of
- oultural and idiosyncratic contextual meanings in the context of mediated touch, reinforcing the
- importance of considering context when conducting research on touch, whether mediated or direct.

907 **8** Conflict of Interest

- 908 The authors declare that the research was conducted in the absence of any commercial or financial
- 909 relationships that could be construed as a potential conflict of interest.

910 9 Author Contributions

- 911 RH: Writing original draft, review & editing, Conceptualization, Methodology, Investigation, Data
- 912 curation; SS: Writing review & editing, Conceptualization, Methodology, Supervision; MB:
- 913 Writing review & editing, Conceptualization, Methodology, Supervision; ZZ: Writing review &
- editing, Software: EL: Writing review & editing, Project administration, Funding acquisition: FD:
- 915 Writing review & editing, Conceptualization, Methodology, Supervision, Project administration,
- 916 Funding acquisition.

917 **10** Funding

- This work was supported by the French Agence Nationale de la Recherche under Grant ANR-17-
- 919 CE33-0006 SocialTouch.

920 11 Acknowledgments

- The study was submitted to the Research Ethics Committee (CER) of the University of Paris-Saclay
- 922 in June 2019. The committee approved our study (dossier n°113), subject to minor modifications
- 923 regarding the explanation of the participant's risks in the consent form and the initial contact email, as
- well as the way we anonymised the data.
- This article is the result of a study conducted as part of Robin Héron's doctoral work, supervised by
- 926 Françoise Détienne, Michael Baker and Stéphane Safin at Télécom Paris.
- We would like to thank the participants for their time and trust.
- We would like to thank Mickael Bouhier, research engineer at LTCI, for his work on improving the
- 929 VisualTouch prototype.

930 12 Data Availability Statement

- The anonymised transcriptions of the data supporting the conclusions of this article are available by
- 932 emailing the corresponding author and at
- 933 https://osf.io/syfzr/?view_only=0518c98ce0644b768005b04afcc0cdea.

934 13 References

- Alea, N., & Bluck, S. (2003). Why are you telling me that? A conceptual model of the social function of autobiographical memory. Memory, 11(2), 165–178. https://doi.org/10.1080/741938207
- Alsamarei, A. A. & Bahar Şener. (2023). Remote social touch framework: A way to communicate physical interactions across long distances. Journal on Multimodal User Interfaces, 17(2), 79–
- 939 104. https://doi.org/10.1007/s12193-023-00402-z
- Arons, B. (1994). Pitch-Based Emphasis Detection for Segmenting Speech Recordings. In
 Proceedings of Third International Conference of Spoken Language Processing. 1931-1934.
- 942 Attardo, S., Eisterhold, J., Hay, J., & Poggi, I. (2003). Multimodal markers of irony and sarcasm.
- 943 Humor International Journal of Humor Research, 16(2).
- 944 https://doi.org/10.1515/humr.2003.012
- Bailenson, J. N., & Yee, N. (2005). Digital Chameleons: Automatic Assimilation of Nonverbal Gestures in Immersive Virtual Environments. Psychological Science, 16(10), 814–819.
- 947 https://doi.org/10.1111/j.1467-9280.2005.01619.x
- 948 Bailenson, J. N., Yee, N., Brave, S., Merget, D., & Koslow, D. (2007). Virtual Interpersonal Touch:
- 949 Expressing and Recognizing Emotions Through Haptic Devices. Human–Computer
- 950 Interaction, 22(3), 325–353. https://doi.org/10.1080/07370020701493509
- Baker, M. J. (2004). Recherches sur l'élaboration de connaissances dans le dialogue [Research on the
- development of knowledge in dialogue]. [Habilitation à diriger la recherche]. [Nancy (FR)] :
- 953 Université de Nancy II. (tel-00110314)

- Banse, R., & Scherer, K. R. (1996). Acoustic profiles in vocal emotion expression. Journal of Personality and Social Psychology, 70(3), 614–636. https://doi.org/10.1037/0022-3514.70.3.614
- 957 Bietti, L. M., Baker, M. J., & Détienne, F. (2016). Joint remembering in collaborative design: A 958 multimodal approach in the case of a video design studio. CoDesign, 12(4), 221–242. 959 https://doi.org/10.1080/15710882.2015.1103752
- Bietti, L. M., & Galiana Castelló, F. (2013). Embodied reminders in family interactions: Multimodal
 collaboration in remembering activities. Discourse Studies, 15(6), 665–686.
 https://doi.org/10.1177/1461445613490010
- Bitti, P. E. R., & Garotti, P. L. (2011). "Nonverbal communication and cultural differences: Issues
 for face-to-face communication over the internet". in A. Kappas & N. C. Kramer (Eds.),
 Face-To-Face Communication over the Internet (Cambridge: Cambridge University Press),
 pp. 81–99. https://doi.org/10.1017/CBO9780511977589.006
- Bourgeois, P., & Hess, U. (2008). The impact of social context on mimicry. Biological Psychology, 77(3), 343–352. https://doi.org/10.1016/j.biopsycho.2007.11.008
- 969 Brône, G., & Zima, E. (2014). Towards a dialogic construction grammar: Ad hoc routines and 970 resonance activation. Cognitive Linguistics, 25(3), 457-495. https://doi.org/10.1515/cog-2014-0027
- 972 Bryant, G. A., & Fox Tree, J. E. (2005). Is there an Ironic Tone of Voice? Language and Speech, 973 48(3), 257–277. https://doi.org/10.1177/00238309050480030101
- Buck, R., Losow, J. I., Murphy, M. M., & Costanzo, P. (1992). Social Facilitation and Inhibition of Emotional Expression and Communication. Journal of Personality and Social Psychology, 63(6), 962–968. https://doi.org/10.1037/0022-3514.63.6.962
- 977 Bull, P., & Connelly, G. (1985). Body movement and emphasis in speech. Journal of Nonverbal Behavior, 9(3), 169–187. https://doi.org/10.1007/BF01000738
- 979 Bunt, H. C. (1994). Context and Dialogue Control. THINK Quarterly, 3(1), 19–31.
- 980 Burgoon, J. K., Guerrero, L. K., & Floyd, K. (2016). Nonverbal Communication. Routledge.
- Cabibihan, J.-J., Zheng, L., & Cher, C. K. T. (2012). "Affective Tele-touch". In S. S. Ge, O. Khatib,
 J.-J. Cabibihan, R. Simmons, & M.-A. Williams (Eds.), Social Robotics vol. 7621 (Berlin Heidelberg: Springer), 348–356. https://doi.org/10.1007/978-3-642-34103-8
- Cahour, B., Licoppe, C., & Créno, L. (2018). Articulation fine des données vidéo et des entretiens d'auto-confrontation explicitante : Étude de cas d'interactions en covoiturage [Fine-grained articulation of video data and of explicating self-confrontation interviews: a case study of carpooling interactions]. Le travail humain, 81(4), 269-305.

 https://doi.org/10.3917/th.814.0269.
- Cahour, B., Salembier, P., & Zouinar, M. (2016). Analyzing lived experience of activity. Le travail humain, 79(3), 259-284. https://doi.org/10.3917/th.793.0259.
- Chang, A., O'Modhrain, S., Jacob, R., Gunther, E., & Ishii, H. (2002). "ComTouch: Design of a vibrotactile communication device". in Proceedings of the Conference on Designing
 Interactive Systems Processes, Practices, Methods, and Techniques (DIS '02), 312-320.
 https://doi.org/10.1145/778712.778755

- Cherubini, M., van Der Pol, J., & Dillenbourg, P. (2005). "Grounding is not shared understanding:
 Distinguishing grounding at an utterance and knowledge level". in the Fifth International and
 Interdisciplinary Conference on Modeling and Using Context (CONTEXT'05). (hal00190089)
- 999 Chieffi, S., & Ricci, M. (2005). Gesture Production and Text Structure. Perceptual and Motor Skills, 1000 101, 435–439. https://doi.org/10.2466/pms.101.2.435-439
- 1001 Clark, H. H., & Brennan, S. E. (1991). "Grounding in Communication". In L. Resnick, J. Levine, & S. Teasley (Eds.), Perspectives on socially shared cognition (Washington, DC: American Psychological Association), 127–149..
- 1004 Clark, H. H., & Schaefer, E. F. (1989). Contributing to Discourse. Cognitive Science, 13(2), 259–1005 294. https://doi.org/10.1207/s15516709cog1302_7
- 1006 Clark, H. H., & Wilkes-Gibbs, D. (1986). Referring as a collaborative process. Cognition, 22(1), 1-1007 39. https://doi.org/10.1016/0010-0277(86)90010-7
- Desnoyers-Stewart, J., Stepanova, E. R., Liu, P., Kitson, A., Pennefather, P. P., Ryzhov, V., & Riecke, B. E. (2023). "Embodied telepresent connection (ETC): Exploring virtual social touch through pseudohaptics". in CHI '23 Extended Abstracts on Human Factors in Computing Systems, 97,1-7. https://doi.org/10.1145/3544549.3585843
- Ditzen, B., Neumann, I. D., & Bodenmann, G. (2007). Effects of different kinds of couple interaction on cortisol and heart rate responses to stress in women. Psychoneuroendocrinology, 32(5), 10. https://doi.org/10.1016/j.psyneuen.2007.03.011
- Duncan, S. (1972). Some signals and rules for taking speaking turns in conversations. Journal of Personality and Social Psychology, 23(2), 283–292. https://doi.org/10.1037/h0033031
- Eads, J., Moseley, G. L., & Hillier, S. (2015). Non-informative vision enhances tactile acuity: a systematic review and meta-analysis. *Neuropsychologia*, 75, 179-185. https://doi.org/10.1016/j.neuropsychologia.2015.06.006
- 1020 Ekman, P., Friesen, W. V., & Ellsworth, P. (1972). Emotion in the human face. New York: Pergamon Press inc.
- ELAN (Version 6.3) [Computer software]. (2022). Max Planck Institute for Psycholinguistics, The Language Archive, Nijmegen, NL. Retrieved from https://archive.mpi.nl/tla/elan
- 1024 Fay, N., Walker, B., Swoboda, N., & Garrod, S. (2018). How to create shared symbols. Cognitive Science, 42, 241-269. https://doi.org/10.1111/cogs.12600
- Field, T., Poling, S., Mines, S., Bendell, D., & Veazey, C. (2020). Touch deprivation and exercise during the COVID-19 lockdown april 2020. Medical Research Archives, 8:8. doi: 10.18103/mra.v8i8.2204
- Floyd, K. (2014). Relational and Health Correlates of Affection Deprivation. Western Journal of Communication, 78(4), 383–403. https://doi.org/10.1080/10570314.2014.927071
- Floyd, K., Melcher, C., & Zhong, M. (2000). "Exceptional ways to end conversations: A cognitive-skills approach to communication". In C. G. Waugh, W. I. Gorden, & K. M. Golden (Eds.),

 Let's talk: A cognitive-skills approach to interpersonal communication (Newark (DE):
- 1034 Kendall/Hunt), 327–329.
- Galantucci, B., Garrod, S., & Roberts, G. (2012). Experimental semiotics. Language and Linguistics Compass, 6(8), 477-493. https://doi.org/10.1002/lnc3.351

- Gallace, A., & Spence, C. (2010). The science of interpersonal touch: an overview. *Neuroscience & Biobehavioral Reviews*, 34(2), 246-259. https://doi.org/10.1016/j.neubiorev.2008.10.004
- Garrod, S., & Pickering, M. J. (2009). Joint Action, Interactive Alignment, and Dialog. Topics in Cognitive Science, 1(2), 292–304. https://doi.org/10.1111/j.1756-8765.2009.01020.x
- Giannopoulos, E., Eslava, V., Oyarzabal, M., Hierro, T., González, L., Ferre, M., & Slater, M. (2008). "The Effect of Haptic Feedback on Basic Social Interaction within Shared Virtual Environments". in M. Ferre (Ed.), Haptics: Perception, Devices and Scenarios vol. 5024 (Berlin Heidelberg: Springer), 301–307.. https://doi.org/10.1007/978-3-540-69057-3_36
- Goffman, E. (1959). The presentation of self in everyday life. New York, NY: Bantam Doubleday Dell Publishing Group.
- 1047 Grewen, K. M., Anderson, B. J., Girdler, S. S., & Light, K. C. (2003). Warm Partner Contact Is
 1048 Related to Lower Cardiovascular Reactivity. Behavioral Medicine, 29(3), 123–130.
 1049 https://doi.org/10.1080/08964280309596065
- Haans, A., & IJsselsteijn, W. A. (2009). The Virtual Midas Touch: Helping Behavior After a Mediated Social Touch. IEEE Transactions on Haptics, 2(3), 136–140. https://doi.org/10.1109/TOH.2009.20
- Hadar, U., & Butterworth, B. (1997). Iconic gestures, imagery, and word retrieval in speech.
 Semiotica, 115, 147-177. https://doi.org/10.1515/semi.1997.115.1-2.147
- Hartcher-O'Brien, J., Gallace, A., Krings, B., Koppen, C., & Spence, C. (2008). When vision 'extinguishes' touch in neurologically-normal people: extending the Colavita visual dominance effect. Experimental brain research, 186, 643-658. doi: 10.1007/s00221-008-1272-5
- Henricson, M., Ersson, A., Maatta, S., Segesten, K., & Berglund, A.-L. (2008). The outcome of tactile touch on stress parameters in intensive care: A randomized controlled trial. 14(4), 244–254. https://doi.org/10.1016/j.ctcp.2008.03.003
- Héron, R., Safin, S., Baker, M., Détienne, F. (2022). "The Functions of Computer-Mediated Touch at a Distance: An Interactionist Approach". in Black, N.L., Neumann, W.P., Noy, I. (eds)
 Proceedings of the 21st Congress of the International Ergonomics Association (IEA 2021),
 Lecture Notes in Networks and Systems, vol 223, (Cham: Springer), 45-53.

 https://doi.org/10.1007/978-3-030-74614-8 6
- Hertenstein, M. J., Keltner, D., App, B., Bulleit, B. A., & Jaskolka, A. R. (2006). Touch communicates distinct emotions. Emotion.6:3, 528-533. doi: 10.1037/1528-3542.6.3.528
- Hertenstein, M. J., Holmes, R., McCullough, M., & Keltner, D. (2009). The communication of emotion via touch. Emotion. 9:4, 566-573. doi: 10.1037/a0016108
- Heslin, R., & Boss, D. (1980). Nonverbal Intimacy in Airport Arrival and Departure. Personality and Social Psychology Bulletin, 6(2), 248–252. https://doi.org/10.1177/014616728062010
- Holler, J., & Wilkin, K. (2011). Co-speech Gesture Mimicry in the Process of Collaborative
 Referring During Face-to-Face Dialogue. Journal of Nonverbal Behavior, 35(2), 133-153.

 https://doi.org/10.1007/s10919-011-0105-6
- Huisman, G. (2017). Social touch technology: A survey of haptic technology for social touch. IEEE transactions on haptics, 10(3), 391-408. doi: 10.1109/TOH.2017.2650221

- Huisman, G. (2022). An Interaction Theory Account of (Mediated) Social Touch. Frontiers in Psychology, 13:830193. https://doi.org/10.3389/fpsyg.2022.830193
- Huisman, G., & Darriba Frederiks, A. (2013). "Towards tactile expressions of emotion through mediated touch". in CHI '13 Extended Abstracts on Human Factors in Computing Systems, 1575-1580. https://doi.org/10.1145/2468356.2468638
- Ipakchian Askari, S., Haans, A., Bos, P., Eggink, M., Lu, E. M., Kwong, F., & IJsselsteijn, W. (2020). "Context Matters: The Effect of Textual Tone on the Evaluation of Mediated Social Touch". In I. Nisky, J. Hartcher-O'Brien, M. Wiertlewski, & J. Smeets (Eds.), Haptics: Science, Technology, Applications vol. 12272. (Cham: Springer), 131-139. https://doi.org/10.1007/978-3-030-58147-3 15
- Ipakchian Askari, S., Haans, A., & IJsselsteijn, W. A. (2022). Uncovering terra incognita in the AHD design space: A review of affective haptic devices. Frontiers in Computer Science, 4, 795772. https://doi.org/10.3389/fcomp.2022.795772
- Jakubiak, B. K. (2022). Affectionate touch in satisfying and dissatisfying romantic relationships. Journal of Social and Personal Relationships, 39(8), 2287-2315. https://doi.org/10.1177/02654075221077280
- Janta, H., Cohen, S. A., & Williams, A. M. (2015). Rethinking visiting friends and relatives mobilities. Population, Space and Place, 21(7), 585-598. https://doi.org/10.1002/psp.1914
- Jewitt, C., Price, S., Steimle, J., Huisman, G., Golmohammadi, L., Pourjafarian, N., Frier, W.,
 Howard, T., Ipakchian Askari, S., Ornati, M., Panëels, S., & Weda, J. (2021). Manifesto for
 Digital Social Touch in Crisis. Frontiers in Computer Science, 3:754050.
 https://doi.org/10.3389/fcomp.2021.754050
- Jokinen, K., Nishida, M., & Yamamoto, S. (2010). "On eye-gaze and turn-taking". in Proceedings of the 2010 Workshop on Eye Gaze in Intelligent Human Machine Interaction EGIHMI '10, 118–123. https://doi.org/10.1145/2002333.2002352
- Jones, S. E., & Yarbrough, A. E. (1985). A naturalistic study of the meanings of touch.
 Communications Monographs, 52:1, 19-56. doi: 10.1080/03637758509376094
- 1105 Kendon, A. (1986). Some reasons for studying gesture. Semiotica, 62, 3-28. 1106 https://doi.org/10.1515/semi.1986.62.1-2.3
- 1107 Kendon, A. (1990). Conducting interaction: Patterns of behavior in focused encounters. Cambridge: 1108 Cambridge University Press.
- 1109 Kerbrat-Orecchioni, C. (1996). La conversation [Conversation]. Paris: Seuil.
- Kimbara, I. (2008). Gesture form convergence in joint description. Journal of Nonverbal Behavior, 32(2), 123-131. https://doi.org/10.1007/s10919-007-0044-4
- Knapp, M. L. (1978). Non-verbal communication in human interaction. New York: Holt, Rinehart & Winston.
- Knapp, M. L., Hart, R. P., Friedrich, G. W., & Shulman, G. M. (1973). The rhetoric of goodbye:

 Verbal and nonverbal correlates of human leave-taking. Speech Monographs, 40(3), 182–198.

 https://doi.org/10.1080/03637757309375796
- Ladd, D. R., & Morton, R. (1997). The perception of intonational emphasis: Continuous or categorical? Journal of Phonetics, 25(3), 313–342. https://doi.org/10.1006/jpho.1997.0046

- 1119 Lécuyer, A. (2009). Simulating haptic feedback using vision: A survey of research and applications
- of pseudo-haptic feedback. Presence: Teleoperators and Virtual Environments, 18(1), 39-53.
- 1121 https://doi.org/10.1162/pres.18.1.39
- Lefebvre, L. (2008). Les indicateurs non verbaux dans les interactions médiatisées [The nonverbal
- indicators in mediated interactions]. [PhD thesis] [Lorient (FR)]: Université de Bretagne-Sud.
- 1124 (tel-00350409)
- Levy, E. T., & McNeill, D. (1992). Speech, gesture, and discourse. Discourse Processes, 15(3), 277–
- 301. https://doi.org/10.1080/01638539209544813
- Louwerse, M. M., Dale, R., Bard, E. G., & Jeuniaux, P. (2012). Behavior matching in multimodal
- 1128 communication is synchronized. Cognitive science, 36(8), 1404-1426.
- 1129 https://doi.org/10.1111/j.1551-6709.2012.01269.x
- Newport, R., Rabb, B., & Jackson, S. R. (2002). Noninformative vision improves haptic spatial
- perception. Current Biology, 12(19), 1661-1664. <u>10.1016/S0960-9822(02)01178-8</u>
- Mancini, F., Bauleo, A., Cole, J., Lui, F., Porro, C. A., Haggard, P., & Iannetti, G. D. (2014). Whole-
- body mapping of spatial acuity for pain and touch. *Annals of neurology*, 75(6), 917-924.
- https://doi.org/10.1002/ana.24179
- 1135 Master, S. L., Eisenberger, N. I., Taylor, S. E., Naliboff, B. D., Shirinyan, D., & Lieberman, M. D.
- 1136 (2009). A picture's worth: Partner Photographs Reduce Experimentally Induced Pain. 20(11),
- 1137 1316–1318. https://doi.org/10.1111/j.1467-9280.2009.02444.x
- 1138 Maswood, R., Rasmussen, A. S., & Rajaram, S. (2019). Collaborative remembering of emotional
- autobiographical memories: Implications for emotion regulation and collective memory.
- Journal of Experimental Psychology: General, 148(1), 65–79.
- 1141 https://doi.org/10.1037/xge0000468
- 1142 McNeill, D. (1992). Hand and mind: What Gestures Reveal about Thought. Chicago: The University
- of Chicago Press.
- Micklos, A., & Woensdregt, M. (2023). "Cognitive and interactive mechanisms for mutual
- understanding in conversation". in G. W. Nobit (Ed.), Oxford research encyclopedia of
- 1146 communication (Oxford, England: Oxford University Press).
- 1147 https://doi.org/10.1093/acrefore/9780190228613.013.134
- Mollo, V., & Falzon, P. (2004). Auto- and allo-confrontation as tools for reflective activities. Applied
- Ergonomics, 35(6), 531–540. https://doi.org/10.1016/j.apergo.2004.06.003
- 1150 Mondada, L. (2004). Temporalité, séquentialité et multimodalité au fondement de l'organisation de
- 1151 l'interaction [Temporality, sequentiality and multimodality at the root of the organisation of
- interaction]. Cahiers de linguistique française, 26, 269–292.
- https://www.unige.ch/clf/fichiers/pdf/13-Mondada_nclf26.pdf
- Nakanishi, H., Tanaka, K., & Wada, Y. (2014). "Remote handshaking: Touch enhances video-
- mediated social telepresence". in Proceedings of the SIGCHI Conference on Human Factors
- in Computing Systems, 2143–2152. https://doi.org/10.1145/2556288.2557169
- Oben, B., & Brône, G. (2016). Explaining interactive alignment: A multimodal and multifactorial
- account. Journal of Pragmatics, 104, 32-51. https://doi.org/10.1016/j.pragma.2016.07.002
- Olry-Louis, I. (2011). Psychologie socio-cognitive de la communication : Applications aux champs
- de l'éducation et du travail [Socio-cognitive psychology of communication: Applications to

- the fields of education and work]. [Habilitation à diriger la recherche]. [Nancy 1162 (FR)]:Université de Nancy II. (tel-00704513)
- Olson, G. M., & Olson, J. S. (2000). Distance Matters. Human–Computer Interaction, 15(2–3), 139–178. https://doi.org/10.1207/S15327051HCI1523_4
- Park, Y.-W., Baek, K.-M., & Nam, T.-J. (2013). The roles of touch during phone conversations:
- Long-distance couples' use of POKE in their homes. Proceedings of the SIGCHI Conference on Human Factors in Computing Systems, 1679–1688.
- 1168 https://doi.org/10.1145/2470654.2466222
- Parrill, F. (2010). "The Hands are Part of the Package: Gesture, Common Ground and Information Packaging". In J. Newman & S. Rice (Eds.), Empirical and experimental methods in cognitive/functional research (Chicago: University of Chicago Press), 285–302.
- Pickering, M. J., & Garrod, S. (2004). Toward a mechanistic psychology of dialogue. Behavioral and brain sciences, 27:2, 169-190. doi: 10.1017/S0140525X04000056
- Price, S., Bianchi-Berthouze, N., Jewitt, C., Yiannoutsou, N., Fotopoulou, K., Dajic, S., Virdee, J.,
 Zhao, Y., Atkinson, D., & Brudy, F. (2022). The Making of Meaning through Dyadic Haptic
 Affective Touch. ACM Transactions on Computer-Human Interaction, 29(3):21.
 https://doi.org/10.1145/3490494
- Quek, F., McNeill, D., Bryll, R., Duncan, S., Ma, X.-F., Kirbas, C., McCullough, K. E., & Ansari, R. (2002). Multimodal human discourse: Gesture and speech. ACM Transactions on Computer-Human Interaction, 9(3), 171–193. https://doi.org/10.1145/568513.568514
- Ramachandran, V. S., & Rogers-Ramachandran, D. (1996). Synaesthesia in phantom limbs induced with mirrors. Proceedings of the Royal Society of London. Series B: Biological Sciences, 263:1369, 377-386.doi: 10.1098/rspb.1996.0058
- Rantala, J., Salminen, K., Raisamo, R., & Surakka, V. (2013). Touch gestures in communicating emotional intention via vibrotactile stimulation. International Journal of Human-Computer Studies, 71(6), 679–690. https://doi.org/10.1016/j.ijhcs.2013.02.004
- Rasenberg, M., Özyürek, A., & Dingemanse, M. (2020). Alignment in multimodal interaction: An integrative framework. Cognitive science, 44(11):e12911. https://doi.org/10.1111/cogs.12911
- Rasenberg, M., Pouw, W., Özyürek, A., & Dingemanse, M. (2022). The multimodal nature of communicative efficiency in social interaction. Scientific Reports, 12(1), 19111. doi: 10.1038/s41598-022-22883-w
- Ryan, L., Klekowski Von Koppenfels, A., & Mulholland, J. (2015). 'The distance between us': A comparative examination of the technical, spatial and temporal dimensions of the transnational social relationships of highly skilled migrants. Global Networks, *15*(2), 198-216. https://doi.org/10.1111/glob.12054
- Sailer, U., Friedrich, Y., Asgari, F., Hassenzahl, M., & Croy, I. (2024). Determinants for positive and negative experiences of interpersonal touch: context matters. Cognition and Emotion, 38(4), 565–586. https://doi.org/10.1080/02699931.2024.2311800
- Sailer, U., & Leknes, S. (2022). Meaning makes touch affective. Current Opinion in Behavioral Sciences, 44, 101099. https://doi.org/10.1016/j.cobeha.2021.101099
- Sallnäs, E.-L. (2010). "Haptic Feedback Increases Perceived Social Presence". In A. M. L. Kappers,
 J. B. F. van Erp, W. M. Bergmann Tiest, & F. C. T. van der Helm (Eds.), Haptics: Generating

1203	and Perceiving Tangible Sensations vol. 6192 (Berlin: Springer), 178–185
1204	1,44, -, 1/4 - 1, 10, 1007/070, 2, 642, 14075, 4, 26

1204 https://doi.org/10.1007/978-3-642-14075-4 26

Simner, J., & Ludwig, V. U. (2012). The color of touch: A case of tactile–visual synaesthesia.

- 1206 Neurocase, 18(2), 167-180. doi: 10.1080/13554794.2011.568503
- Smith, J., & MacLean, K. (2007). Communicating emotion through a haptic link: Design space and methodology. International Journal of Human-Computer Studies, 65(4), 376–387. https://doi.org/10.1016/j.ijhcs.2006.11.006
- Suk, H.-J., & Irtel, H. (2008). Emotional Response to Simple Color Stimuli. KANSEI Engineering International, 7(2), 181–188. https://doi.org/10.5057/kei.7.181
- Sumioka, H., Nakae, A., Kanai, R., & Ishiguro, H. (2013). Huggable communication medium decreases cortisol levels. Scientific Reports, 3(1):3034. https://doi.org/10.1038/srep03034
- Tabensky, A. (2001). Gesture and speech rephrasings in conversation. Gesture, 1(2), 213-235. https://doi.org/10.1075/gest.1.2.07tab
- Teyssier, M., Bailly, G., Pelachaud, C., & Lecolinet, E. (2020). Conveying Emotions Through
 Device-Initiated Touch. IEEE Transactions on Affective Computing, 13(3), 1477–1488.
 https://doi.org/10.1109/TAFFC.2020.3008693
- Theureau, J. (2010). Les entretiens d'autoconfrontation et de remise en situation par les traces matérielles et le programme de recherche « cours d'action » [Self-confrontation and situational interviews using physical traces and the 'course of action' research programme].

 Revue d'anthropologie des connaissances, 4(2):287. https://doi.org/10.3917/rac.010.0287
- Thomas, P. A., & Kim, S. (2021). Lost Touch? Implications of Physical Touch for Physical Health.

 Journals of Gerontology, 76(3), e111–e115. https://doi.org/10.1093/geronb/gbaa134
- Traum, D. R., & Hinkelman, E. A. (1992). Conversation Acts in Task-Oriented Spoken Dialogue.

 Computational Intelligence, 8(3), 575–599. https://doi.org/10.1111/j.1467-8640.1992.tb00380.x
- Tsalamlal, M. Y., Ouarti, N., Martin, J.-C., & Ammi, M. (2013). "EmotionAir: Perception of
 Emotions from Air Jet Based Tactile Stimulation". in Humaine Association Conference on
 Affective Computing and Intelligent Interaction, 215–220.
 https://doi.org/10.1109/ACII.2013.42
- 1232 Valdez, P., & Mehrabian, A. (1994). Effects of Color on Emotions. Journal of Experimental 1233 Psychology: General, 123(4), 394–409. https://doi.org/10.1037/0096-3445.123.4.394
- van Erp JBF and Toet A (2015) Social touch in human—computer interaction. Front. Digit. Humanit. 2:2. doi: 10.3389/fdigh.2015.00002
- 1236 Vion, R. (1992). La communication verbale [The verbal communication]. Paris: Hachette.
- Wagner, P., Malisz, Z., & Kopp, S. (2014). Gesture and speech in interaction: An overview. Speech Communication, 57, 209–232. https://doi.org/10.1016/j.specom.2013.09.008
- Whitcher, S. J., & Fisher, J. D. (1979). Multidimensional Reaction to Therapeutic Touch in a Hospital Setting. Journal of Personality and Social Psychology, 37, 87–96. https://doi.org/10.1037/0022-3514.37.1.87
- Wilms, L., & Oberfeld, D. (2018). Color and emotion: Effects of hue, saturation, and brightness.

 Psychological Research, 82(5), 896–914. https://doi.org/10.1007/s00426-017-0880-8

1244 Wilson, G., & Brewster, S. A. (2017). "Multi-moji: Combining Thermal, Vibrotactile & Visual 1245 Stimuli to Expand the Affective Range of Feedback". in Proceedings of the 2017 Conference 1246 on Human Factors in Computing Systems (CHI '17), 1743–1755. 1247 https://doi.org/10.1145/3025453.3025614 1248 Wilson, D., & Sperber, D. (2006). Relevance theory. In Horn, L. & Ward, G. (Eds.) The handbook of 1249 pragmatics, (Oxford: Blackwell), 606-632. doi: 10.1002/9780470756959.ch27 1250 Yap, D. F., So, W. C., Melvin Yap, J. M., Tan, Y. Q., & Teoh, R. L. S. (2011). Iconic gestures prime 1251 words. Cognitive science, 35:1, 171-183. doi: 10.1111/j.1551-6709.2010.01141.x 1252 Zhang, Z., Alvina, J., Héron, R., Safin, S., Détienne, F., & Lecolinet, E. (2021). "Touch without 1253 Touching: Overcoming Social Distancing in Semi-Intimate Relationships with SansTouch". 1254 in Proceedings of the 2021 CHI Conference on Human Factors in Computing Systems. 651, 1255 pp. 1-13. doi: 10.1145/3411764.3445612 1256 Zhang, Z., Héron, R., Lecolinet, E., Detienne, F., & Safin, S. (2019). "VisualTouch: Enhancing 1257 Affective Touch Communication with Multi-modality Stimulation". in Proceedings of the 1258 2019 International Conference on Multimodal Interaction (ICMI '19), 114–123.

https://doi.org/10.1145/3340555.3353733

1259