

Efficient Scheduling of FPGAs for Cloud Data Center Infrastructures

Matteo Bertolino, Andrea Enrici, Renaud Pacalet, Ludovic Apvrille

▶ To cite this version:

Matteo Bertolino, Andrea Enrici, Renaud Pacalet, Ludovic Apvrille. Efficient Scheduling of FPGAs for Cloud Data Center Infrastructures. Euromicro DSD 2020, Aug 2020, Portorož, Slovenia. hal-02894662

HAL Id: hal-02894662 https://telecom-paris.hal.science/hal-02894662

Submitted on 9 Jul2020

HAL is a multi-disciplinary open access archive for the deposit and dissemination of scientific research documents, whether they are published or not. The documents may come from teaching and research institutions in France or abroad, or from public or private research centers. L'archive ouverte pluridisciplinaire **HAL**, est destinée au dépôt et à la diffusion de documents scientifiques de niveau recherche, publiés ou non, émanant des établissements d'enseignement et de recherche français ou étrangers, des laboratoires publics ou privés.

Efficient Scheduling of FPGAs for Cloud Data Center Infrastructures

Matteo Bertolino*, Andrea Enrici[†], Renaud Pacalet*, Ludovic Apvrille*

*LTCI, Télécom Paris, Institut Polytechnique de Paris, France [†]Nokia Bell Labs France, Centre de Villarceaux, 91620 Nozay, France firstname.lastname@{telecom-paris.fr, nokia-bell-labs.com}

Abstract—In modern cloud data centers, reconfigurable devices can be directly connected to a data center's network. This configuration enables FPGAs to be rented for acceleration of dataintensive workloads. In this context, novel scheduling solutions are needed to maximize the utilization (profitability) of FPGAs, e.g., reduce latency and resource fragmentation. Algorithms that schedule groups of tasks (clusters, packs), rather than individual tasks (list scheduling), well match the functioning of FPGAs. Here, groups of tasks that execute together are interposed by hardware reconfigurations. In this paper, we propose a heuristic based on a novel method for grouping tasks. These are gathered around a high-latency task that hides the latency of remaining tasks within the same group. We evaluated our solution on a benchmark of almost 30000 random workloads, synthesized from realistic designs (i.e., topology, resource occupancy). For this testbench, on average, our heuristic produces optimum makespan solutions in 71.3% of the cases. It produces solutions for moderately constrained systems (i.e., the deadline falls within 10% of the optimum makespan) in 88.1% of the cases.

Index Terms—Dependency graph scheduling, Resource constrained scheduling, Cloud data center, FPGA

I. INTRODUCTION

In modern cloud data enters, FPGAs are directly connected to the data center's network and are accessible as stand-alone resources [1]. Here, FPGAs are rented to users to accelerate the execution of data-intensive workloads, e.g., scientific computing, financial analysis, video processing, machine learning. This motivates the study of new scheduling algorithms that maximize the utilization, hence profitability, of FPGAs (i.e., minimize latency and reduce resource fragmentation).

Scheduling on FPGA systems is a classical resourceconstrained scheduling problem (RCSP). It consists of executing a workload of *n* tasks *T* with a start and end t_0 , t_{n+1} tasks, respectively. Each task is associated to a processing time w_i during which no interruption is allowed. The i^{th} task may start only once its predecessors are finished (the network of preceding tasks is assumed to be acyclic - a dependency acyclic graph, DAG). Resources are needed to execute the workload: a set *K* of resources is given, task t_i requires r_{ik} units of the k^{th} resource each time it executes. At each time instant, R_k units of resource *k* are available. The goal of this classical RCSP problem is to determine a start and finish time for each task such that the workload's makespan (the

The work in this paper is funded by Nokia Bell Labs France. It is part of an academic partnership between Nokia Bell Labs France and Telecom Paris on Models and Platforms for Network Configuration and Reprogrammability. finish time of t_{n+1}) is minimized. For a taxonomy of RCSPs problem, we invite the reader to consult the work in [2]. The authors in [3] demonstrated that the classical RCSP problem is a strongly NP-hard problem. Thus, much attention has been dedicated by the FPGA community to the design of heuristics. In this paper, we propose an efficient heuristic for FPGA scheduling. The rationale behind our heuristic is to iteratively transform an input DAG, with multiple execution orders, into a totally ordered DAG. At each iteration, we form a group of tasks, that we call a *slot*, by contracting task nodes in the current DAG. Groups are formed by considering tasks' resource needs around a high-latency task that executes in parallel to lower-latency tasks, thus hiding their latency. Slots are sequentially executed, interposed by FPGA total reconfigurations; tasks in slot m start execution when all tasks in preceding slots have completed. We compared our algorithm to the Next-Fit version of the well-known and performing heuristic Heterogeneous Earliest Finish Time (HEFT) [4]. We show that HEFT-NF is outperformed in terms of quality (i.e., the number of solutions that coincide with the optimum) without compromising runtime. In the rest of this paper, Section II discusses related work. Section III presents our system models and design assumptions. Section IV describes our heuristic. Section V discusses evaluation results, before the conclusions and future work in Section VI.

II. Related work

Scheduling heuristics that use a static model (i.e., a DAG whose characteristics are known beforehand) can be classified as list-based, pack-based and clustering. We exclude from our discussion meta-heuristics (e.g., Genetic Algorithms, Tabu Search) as we propose a heuristic which is also based on the processing of a DAG, similarly to existing heuristics. Our solution's runtime is typical of heuristics, i.e., tens of milliseconds (see Section V), whereas meta-heuristics normally require seconds or minutes to produce a solution [5].

In list scheduling [6]–[8], *individual* tasks are sorted in a priority list and assigned, in sequence, to the earliest available unit that fits their resource request. Priorities can be assigned statically or dynamically based on different characteristics, e.g., execution time, resource occupancy. List heuristics are very popular, they require very small runtimes in exchange for the optimality of the output schedules.

Algorithms that take decisions for groups of tasks require the

computation of more expensive priorities but yield higherquality schedules. Similarly to our work, in pack scheduling, tasks are packed together and packs are executed sequentially. Within a pack, tasks can execute in parallel; a pack cannot start before all tasks from previous packs have completed execution. Numerous contributions (see [9] and its related work) target High-Performance Computing platforms without reconfigurable hardware. To the best of our knowledge, only the work in [10] proposes a pack-based solution for FPGAs. Here, resources are abstracted as a single parameter, area. An FPGA area is partitioned in slots, tasks are divided in groups and each group is scheduled to one slot with the Earliest Deadline First policy. With respect to our work, the authors in [10] consider independent tasks and a 1D resource model. Pack heuristics are related to the bin-packing problem and its variants. Bin-packing is similar, in principle, to FPGA scheduling: items' volumes correspond to tasks' resources and bins correspond to FPGA execution steps/slots. However, the main goal of bin-packing is to minimize the number of bins, which does not necessarily translate into minimizing an application's makespan: few high-latency bins may require more time to execute than a larger set of low-latency bins.

Based on the same rationale as pack scheduling are clustering heuristics, that originate in compilers for parallel machines. Because of the limited space we only mention [11] that is one of the most cited heuristics. Here, groups of tasks called clusters are created, from the dependency graph of some input code, so as to minimize the overall code's execution time. Specific to some solutions in this domain is task duplication: a task may have several copies in different clusters and each copy is scheduled independently. Duplication is not at all a desirable feature in our work: users who rent one or more FPGAs would have to pay also for the resources occupied by duplicate tasks. Another difference is the lower level of granularity that is typical of tasks in clustering algorithms: tasks can be routines or even subparts of routines. To the best of our knowledge, no heuristic exists that forms clusters around high-latency tasks, as we propose in this paper.

Server-based scheduling is a recent technique from the realtime community [12] that groups tasks in so-called servers. In [12], a server is defined as a periodic task whose purpose is to serve aperiodic requests for resources as soon as possible. Static server-based scheduling for FPGAs was first studied in [13] for independent periodic tasks. On-line server-based scheduling is described in [14], [15], in the context of a realtime operating system, also for independent tasks. Our work differs from [13]–[15] as (i) we account for task dependencies and (ii) we provide a generic model for k resources whose requests are constant in time and independent of task scheduling.

III. SYSTEM MODELS AND DESIGN ASSUMPTIONS

With respect to classical RCSPs, our problem is further complicated by task dependencies, hardware reconfiguration and the fact some resources depend on the task scheduling itself. In our work, we target **platforms**, Fig. 1, that are composed of two *logical* parts: a static region and a reconfigurable region, interconnected by a bus-based infrastructure. The static region executes on a generalpurpose processor, in charge of running the reconfiguration management and a reconfigurator device that internally reconfigures the system at runtime. The reconfigurable region is composed of a reconfigurable hardware device that is entirely assigned to a user by a network orchestrator (e.g., according to some service-level policy). This assignment is

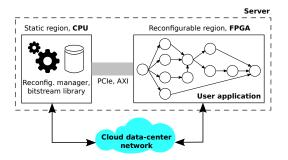


Fig. 1. The architecture of a modern FPGA-based server.

fixed for the entire execution of a user's workload. Modern FPGAs, such as those deployed in cloud data centers, offer multiple types of *physical* resources to allocate tasks. Resources are available in different quantities, packaged in different ways (e.g., granularity of blocks) and with slightly different denominations according to the FPGA manufacturer and/or FPGA family. The basic units of an FPGA are blocks of reconfigurable logic, sometimes referred to as slices or logic cells. These are composed of flip-flops (registers) and Look-Up Tables (LUTs). FPGAs also offer pre-built digital signal processing blocks (DSPs), e.g., multipliers, to save on the usage of logic units and accelerate workloads such as scientific computing and signal processing. Memory resources are available, to store temporary results or communicate between tasks, in the form of Random Access Memory (RAM), both on-chip (e.g., Static-RAM) and off-chip (e.g., Dynamic-RAM). On-chip memory is also available in the form of configurable flip-flops. In the context of our work, for each workload, a user disposes of one or more bitstreams that are designed off-line either by the user or are available as part of a library developed by third-parties, e.g., the cloud provider, the FPGA manufacturer. We target the case where a user's workload cannot execute in its entirety on a given FPGA and the latter must be reconfigured at least once. These assumptions are coherent with the design capabilities currently offered by FPGA manufacturers and vendors' tools.

A user's workload is denoted (Fig. 1) as a DAG $G = \langle T, E \rangle$. Each task $t_i \in T$ is mapped to the reconfigurable region, it is a technologically *mapped* netlist implementing the i^{th} task. We characterize it by means of a tuple $(h_i, r_{i1}, r_{i2}, ..., r_{ik})$, where h_i is the hardware execution time (HET) that is the time taken by t_i to execute. The reconfigurable resources that t_i requires are expressed by the generic

tuple $(r_{i1}, r_{i2}, ..., r_{ik})$, e.g., r_{i1} is the number of logic blocks, r_{i2} is the amount of on-chip RAM, r_{i3} is the number of DSP blocks. Note that, for instance, for easier partial bitstreams composition, the logic block resource could very easily be replaced by entire rows of logic blocks. The occupancy of resources in the tuple is associated to an operating frequency. Multiple tuples for different operating frequencies can be assigned to a workload. Our heuristic supports aperiodic as well as periodic applications. We only require a workload graph to include: one instance of a periodic application's dependency graph for each period to schedule; the precedence relations between tasks that belong to different periods.

In the context of our work, as users rent cloud resources, they are always aware of their workloads' characteristics on a target family of FPGAs. In other words, tasks' resource occupancy is known beforehand, typically thanks to data available during the synthesis and simulation of a workload's bitstream, profiling or interpolation and curve-fitting from historic data. Also task DAGs can be readily retrieved with the same techniques or simple static analysis of application code (e.g., dependency analysis available in compilers and hardware synthesis tools). Remaining **design assumptions** are listed below:

- All tasks are released at the same time instant, each with a deadline that is equal to the entire workload's deadline (i.e., the time granted to a user to dispose of the FPGA).
- The time to read, write and transfer the input/output data for a task *t* in different memory locations is included in the task's hardware execution time.
- Tasks require a fixed amount of resources and have a fixed execution time (no moldable nor malleable tasks).
- The time to transfer a reconfiguration bitstream is included in the FPGA total reconfiguration time T^R .

IV. The scheduling heuristic

The formulation of our heuristic is generic and valid for k-dimensional models of resources whose requests are constant in time and do not depend on the scheduling of tasks. We consider a set K that contains k resources, available in R_k units. Each task t_i consumes a fixed amount of each resource, r_{ik} that does not vary with time. Our heuristic takes scheduling decisions for groups of tasks that we call a *slot.* A slot s is defined by the tuple $(G_s, h_s, r_{s1}, r_{s2}, ..., r_{sk})$. $G_s \subseteq G$ is the slot's graph of tasks and h_s is the slot's HET. The generic tuple $(r_{s1}, r_{s2}, ..., r_{sk})$ denotes the slot's occupancy for each of the k resources (e.g., number of logic blocks, memory, DSP blocks). Resources occupied by a slot correspond to the sum of the resources occupied by its constituent tasks. Obviously, the amount of a slot's resources cannot be larger than those available in the target FPGA: $r_{s1} = \sum_{t_i \in G_s} r_{i1} \leq R_1, r_{s2} = \sum_{t_i \in G_s} r_{i2} \leq R_2, ..., r_{sk} = \sum_{t_i \in G_s} r_{ik} \leq R_k$. Slots are executed sequentially, tasks within a slot cannot execute until all tasks in preceding slots have terminated. Slots are interposed by FPGA reconfigurations that add a latency denoted by T^R .

In **synthesis**, our heuristic iteratively transforms a DAG that expresses multiple partial execution orders into a DAG that expresses a single total execution order (a schedule). This is performed, at each iteration, by creating a *slot*, thanks to the concept of *computational dominance*. A slot is built around the task that has the largest HET (dominating task) among unscheduled tasks. Dominated tasks are added to a slot, as long as there are enough FPGA resources, in a way that reduces the parallelism for further slots the least possible. The final schedule is of a succession of FPGA configurations, whose latency is determined by that of the dominating tasks that hide the latencies of the dominated tasks.

Algorithm 1 shows the heuristic's **pseudo-code**. Its core is constituted by a loop, lines 5-14, that iterates over a worklist where tasks are sorted in decreasing order of their HET. At each iteration, the algorithm selects from the worklist a dominating task t_i and computes the set S of candidate slots, function *buildCandidateSlots()*. For the sake of simplicity, we provide here an intuitive description of its behavior (see sub-section IV-B for the details). A candidate slot is composed of a dominating task t_i and a resource-feasible set of dominated tasks. Such a set is composed of all combinations of tasks that can execute in parallel to t_i and fit the remaining FPGA resources (i.e., the total FPGA resources minus those occupied by t_i). For instance, let's consider the DAG in Fig. 2a. Let's suppose that t_3 is the dominating task and that both t_2 and t₅ can be allocated in the FPGA together with t₃. Then, there are 3 resource-feasible sets, $\{t_2\}$, $\{t_5\}$, $\{t_2, t_5\}$, and a set of 4 candidate slots: $S = \{ \{t_3, t_2, t_5\}, \{t_3, t_2\}, \{t_3, t_5\}, \{t_3\} \}.$

```
1 Function generateSlots( G = \langle T, E \rangle):
         G' := G;/* \text{ Copy G to G', G'=<T', E'>} 
worklist \leftarrow T' \setminus \{t_0, t_{n+1}\};/* t_0 = t_{source}, t_{n+1} = t_{sink}
                                                                               */
 2
 3
              */
         worklist \leftarrow
 4
          sortInDecreasingOrderOfHET(worklist);
         foreach t_i \in worklist do
 5
              S \leftarrow \emptyset; /* set of candidate slots
                                                                               */
 6
              S \leftarrow buildCandidateSlots(t_i, G', S, R_1, R_2, ..., R_k);
 7
 8
              foreach s \in S do
                   scores[s] \leftarrow computeScore(s, G');
 9
              end
10
              G_s \leftarrow retrieveLowestScoreSlot(scores[]);
11
              G' \leftarrow contractSubgraph(G_s, G');
12
              worklist \leftarrow worklist \setminus \{G_s\};
13
14
         end
15 return G';
```



Among all candidate slots in *S*, only one is selected to be created in the current DAG *G'*, lines 8-10 in Algorithm 1. This selection is based on the score returned by function *computeScore*(*s*, *G'*) that we detail in Algorithm 2. A score is an estimate of the makespan in the graph $G' - G_s$ that would result if we created slot *s* and removed its tasks G_s from *G'*. This estimate is computed by separately considering intertask dependencies and HETs, from the reconfiguration time

1 Function computeScore(*slot s, dependency graph G'*): **2** $J := G' - G_{S};/*$ subtracting G_{S} from G' */

$$\vec{r}_{J1} := \frac{\sum_{l_i \in J} r_{i1}}{R_1}; \ \vec{r}_{J2} := \frac{\sum_{l_i \in J} r_{i2}}{R_2}; \ \dots; \ \vec{r}_{Jk} := \frac{\sum_{l_i \in J} r_{ik}}{R_k};$$

$$\begin{array}{c} n_J \\ n_J \\ reconfig \\ p \end{array}$$

5 | return
$$T_{\infty}(G'-G_s) + n_J \xrightarrow{G_s} \times T^K$$
;

Algorithm 2: The function that assigns a score to a slot.

 T^R and the occupancy of tasks' resources. This is motivated by the fact that these elements are statistically independent. Hence, the two terms returned by Algorithm 2. The first term, $T_{\infty}(G'-G_s)$ quantifies the impact of tasks' HET and inter-task dependencies (that impose scheduling constraints), by ignoring resource occupancy. We compute it as the sum of the HETs for all tasks that lie on the critical path from source to sink, $T_{\infty}()$, in the subgraph $G'-G_s$. The second term is an estimate of the number of reconfigurations, in the residual graph $G'-G_s$. It is computed by ignoring inter-task dependencies and considering the occupancy of the tasks' FPGA resources only. It is denoted as $n_I^{reconfig}$ in Algorithm 2, where $J = G' - G_s$.

Back to Algorithm 1, at line 11, we select the slot with the lowest score. This is the slot for which the estimated makespan in $G' - G_s$ is the lowest. Therefore, creating this slot leaves the (estimated) highest degree of parallelism in the residual DAG $G' - G_s$. Creating a slot is performed by contracting the nodes for the slot's tasks G_s into a single node, in G', by function *contractSubgraph()*. The latter modifies G' by relabeling nodes that belong to G_s with the new slot identifier. It collapses the newly relabeled nodes by removing internal edges as well as duplicate cross edges (edges with an endpoint in the slot and one in $G' - G_s$) and self-loops (edges whose endpoints are identical). For instance, the contraction of tasks t_2 , t_3 , t_5 in Fig. 2a results in the DAG on Fig. 2b.

We precise to the reader that, in Algorithm 2, function computeScore(s, G') does not modify G'. Instead, function $contractSubgraph(G_s, G')$ returns a modified version of G' that, at line 12 in Algorithm 1, is used for the next iteration and overwrites the current G'.

A. Example

We illustrate our heuristic on the example DAG in Fig. 2a. We target the FPGA Xilinx Spartan 7 XC7S25. We consider three types of resources: logic blocks r_{i1} (called, for instance, Configurable Logic Blocks - CLBs - in Xilinx' nomenclature), DSPs r_{i2} and on-chip RAM blocks r_{i3} (BRAM in Xilinx' nomenclature). In total, this FPGA disposes of 1825 CLBs, 80 DSPs and 45 blocks of BRAM (each block is 36 kbit large). The total reconfiguration time T^R is 40 ms, for a bitstream of 9934432 bits and a SPIx4 bus at 66 MHz. The resource occupancy of tasks t_i in Fig. 2a are given in Table I. Fig. 2 illustrates all the graph transformations that the heuristic performs from a partially order DAG of tasks (Fig. 2a) to a totally order DAG of slots (Fig. 2g). Each transformation corresponds to an iteration of the for-loop in Algorithm 1.

We highlight to the reader the usefulness of the score in Algorithm 2: it allows the heuristic to take scheduling decisions that a user normally considers counter-intuitive. For instance, slot $S_0 = \{t_2, t_3, t_5\}$ is preferred over 19 other resource-feasible candidates, such as $\{t_2, t_3, t_4\}$. When S_0 is created, it leaves the highest degree of parallelism for the next graph transformation. While in $\{t_2, t_3, t_4\}$, all tasks can execute in parallel, slot $\{t_2, t_3, t_5\}$ amortizes the execution time of t_5 (larger than that of t_4) as t_5 can execute in parallel to t_3 (dominating task).

In Fig. 2, all tasks within slots execute in parallel but for slot S_1 , where t_7 executes in parallel to the sequence of t_8 , t_9 . The total makespan of the slot DAG in Fig. 2g is 1763 ms: it is equal to the sum of the dominating tasks' HET, plus the latency necessary to reconfigure the FPGA 5 times.

TABLE I
The resource occupancy and HET of the tasks in Fig. 2a

Task	CLBs	DSPs	BRAM blocks	HET [ms]
t ₀	344	23	4	287
t ₁	285	30	4	139
t ₂	192	18	9	209
t ₃	249	23	7	460
t ₄	429	6	11	200
t ₅	496	5	9	314
t ₆	665	17	6	199
t ₇	556	22	3	303
t ₈	400	5	3	35
t9	709	7	5	49
t ₁₀	206	10	12	114

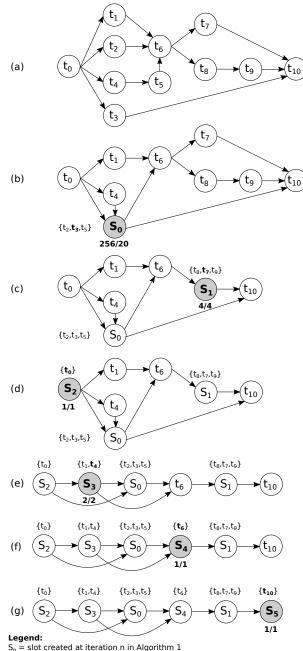
B. The heuristic's complexity

The complexity of the heuristic is determined by the creation of all candidate slots for a dominating task t_i , function *buildCandidateSlots()* (line 7 in Algorithm 1) whose pseudo-code is presented in Algorithm 3. Candidate

```
1 Function buildCandidateSlots(t_i, G' = \langle T', E' \rangle
        S, R_1, R_2, ..., R_k):
 2
         C \leftarrow G' \setminus \{t_i, pred(t_i, G'), succ(t_i, G')\};
         foreach C' \in combinationsOfParallelTasks(C) do
 3
 4
              G_{s} = \{t_{i}\};
              s \leftarrow (\{t_i\}, h_i, r_{i1}, r_{i2}, ..., r_{ik});
 5
               feasible = true;
 6
              foreach t_c \in C' do
 7
                    if executionTime(G_s + t_c, G') \leq h_i then
 8
 9
                         if feasibleAllocation(s, t<sub>c</sub>, R<sub>1</sub>, R<sub>2</sub>, ..., R<sub>k</sub>)
                          then
                               s \leftarrow (G_s + t_c, executionTime(G_s +
10
                                t_c, G'), r_{s1}+r_{c1}, r_{s2}+r_{c2}, ..., r_{sk}+r_{ck});
                              continue;
11
                         end
12
                   end
13
                    feasible = false;
14
15
              end
              if feasible == true then
16
                   S \leftarrow S \cup \{s\};
17
18
              end
         end
19
20 return S
```

Algorithm 3: The function that builds the candidate slots.

slots are computed from C: a subgraph of the current DAG G', where the dominating task t_i , its successors and predecessors



 $\{\mathbf{t}_{0},...,\mathbf{t}_{k},...\}$ = list of tasks for a slot; \mathbf{t}_{k} in bold is the dominating task f/g = complexity encountered in the creation of slot: f (theoretical), g (actual)

Fig. 2. The creation of slots in our heuristic, on the dependency DAG (a).

are removed. Function *combinationsOfParallelTasks*(), line 3 in Algorithm 3, returns the *c*-combinations of tasks in the subgraph $K \subseteq G'$, with c = 1, ... |C| that can be executed in parallel to a dominating task. In Fig. 2a, for the dominating task t_3 , this function returns the combinations of c = 1, 2, ..., 8 tasks that can execute in parallel to t_3 , from the subgraph obtained by removing t_0 , t_3 and t_{10} in Fig. 2a.

However, some of these combinations are invalid and must be filtered out (lines 8-13 in Algorithm 3). Invalid combinations contain tasks that do not fit the available FPGA resources or violate the computational dominance principle. Function *executionTime*(X, G'), line 8, is used to verify if a combination of tasks X respects the computational dominance principle in the DAG G'. It returns the length of the critical path that tasks in X form in G'. For $X = \{t_2, t_4, t_5\}$ in Fig. 2a, the function returns $max\{h_2, (h_4 + h_5)\}$. Function *feasibleAllocation*(), line 9, verifies if a slot disposes of enough FPGA resources for a new task.

For the sake of precision, we specify that functions $pred(t_i, G')$ and $succ(t_i, G')$, line 1, return the set of predecessors (from the source) and successors (up to the sink) of a task $t_i \in G'$, respectively. At line 2, the operator \setminus deletes a set of nodes N from a graph G'. It returns the subgraph $C' \subseteq G'$ that results from removing all nodes in N and all edges incident to nodes in N. Operation $G_s + t_c$, at line 10, adds t_c to the slot task graph $G - G_s - t_c$.

The **complexity** of the heuristic is determined by the number of combinations of tasks that may form a slot, for the subgraph *C* defined at line 2 in Algorithm 3. This number depends on the task dependencies in *C* and cannot be expressed in closed form. In the worst case, for a graph *C* where all tasks can execute in parallel, the number of combinations amounts to $\sum_{i=1}^{|N_C|} {|N_C| \choose i}$, where $|N_C|$ is the number of tasks in C^1 . Fortunately, these highly parallel graphs are almost never encountered in practice. In fact, the total number of combinations is strongly limited by task dependencies and by resource constraints. For instance, let's consider the DAG in Fig. 2a and the dominating task t₃. Combinations { t_4, t_6 }, { t_4, t_7 }, { t_4, t_8 }, { t_4, t_9 } are not valid candidate slots (even if they fit the available FPGA resources) because t_6, t_7, t_8, t_9 must be scheduled after t_5 , which in turn must be scheduled after t_4 .

In most of the practical cases we encountered, the complexity is maximal at the first iterations of the loop at line 3 in Algorithm 3. Complexity decreases significantly with the creation of subsequent slots as parallelism in G' is progressively reduced. This can be seen in Fig. 2 where below each slot we reported a pair of numbers f/g. f is the number of combinations in C that can be computed without considering for inter-task dependencies (the theoretical complexity). g is the number of *valid* candidate slots (the actual complexity). A significant difference between f and gexists only for S₀.

In our implementation, we combined function *combinationsOfParalleTasks*() with the tests at lines 7 and 10. When a combination of tasks X does not respect the computational dominance condition or requires more FPGA resources than those available, we stop exploring combinations that are descendants of X. This prunes the candidate space and significantly reduces runtime.

¹This also corresponds to the theoretic case of a graph with no edges (null graph). We ignore this case as it violates our design assumptions.

C. Reducing the fragmentation of FPGA resources

As illustrated in Fig. 2, we compute a schedule by progressively transforming an initial tasks DAG, which defines a partial order for tasks, Fig. 2a, into a slot DAG that specifies a total execution order for both slots and tasks, Fig. 2g. While designing the heuristic, we observed that, in most cases, during the final iterations of Algorithm 1, slots tend to be composed of a single dominating task t_i , see Fig. 2e, Fig. 2f and Fig. 2g. This is because most of the candidate dominated tasks have already been assigned to slots in previous iterations. Thus, the fragmentation of FPGA resources in these singletask slots is very high. It can be reduced by compacting single-task slots and has the indirect benefit of reducing the slot DAG's makespan because it also removes some inter-slot reconfigurations.

Multiple approaches exist to reduce the fragmentation of FPGA resources. Based on our experience, we propose Algorithm 4. Here, we scan all slots in the slot DAG and, for each single-task slot, we attempt to allocate its task t_i to a neighboring slot, in a first-fit manner. This re-allocation is performed by means of contracting edges between slots. Edge contraction is defined in [16] as the operation that removes an edge from a graph, while merging the edge's end vertices and removing duplicate edges. Task t_i is allocated to the first neighboring slot s' that has enough FPGA resources and for which dependencies are respected. All tasks in s' must either be predecessors or successors of t_i in the initial DAG G. This approach is simple yet efficient enough to produce solutions that are very close to the optimum (see Section V). Its complexity is O(|S|), that is linear with the number of nodes in the slot DAG.

Fig. 3 illustrates how function *reduceReconfigurations()*

1 $G' \leftarrow generateSlots(G);$ 2 $G' \leftarrow reduceReconfigurations(G');$ Function 4 reduceReconfigurations (slot DAG $G' = \langle S, L \rangle$): /* S := set of slots, L := set of slot arcs */ foreach $s \in S \mid |G_s| == 1$ do 5 for each $s' \in \{S \setminus s\} \mid \forall t_i \in T_{s'}, t_i \in$ 6 $pred(s, G') \lor t_i \in succ(s, G')$ do ${\rm if} \ (r_{s'1}+r_{s1} < R_1) \wedge (r_{s'2}+r_{s2} <$ 7 R_2 $\wedge \ldots \wedge (r_{s'k} + r_{sk} < R_k)$ then $contractEdge(s \rightarrow s', G');$ 8 break; 10 end 11 end 12 end return: 13 Algorithm 4: Merging single-task slots in first-fit.

reduces the latency for the slot DAG of Fig. 2g. It merges S_2 and S_3 in the new slot $S_{2,3}$ and it merges S_0 and S_4 in the new slot $S_{0,4}$. The improved DAG in Fig. 3c contains 4 slots (instead of 6 in Fig. 2g) and requires only 3 reconfigurations (as opposed to 5 in Fig. 2g). The final makespan is reduced by 22.23%: from 1763 ms in Fig. 2g to 1537 ms (this also

coincides with the optimal makespan). This corresponds to 3 times the FPGA reconfiguration time plus the makespans of: the sequence of t_0 , t_4 (slot $S_{2,3}$ - latency of t_1 is hidden); the sequence of t_2 , t_6 (slot $S_{0,4}$ - latency of t_3 and t_5 is hidden); the processing time of t_7 (slot S_1 - latency of t_8 and t_9 is hidden); the processing time of t_{10} (slot S_{10}).

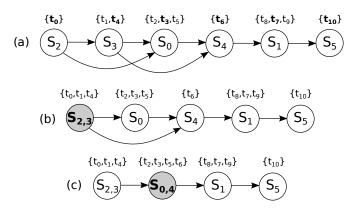


Fig. 3. Reducing the makespan of Fig. 2g as described in Algorithm 4. *D. Discussion*

Resources in the FPGA scheduling problem can be classified in two categories that, to the best of our knowledge have not been identified, so far, by existing taxonomies on resource constrained scheduling problems [2]. We briefly discuss these two categories that we name scheduling-dependent and scheduling-independent. A scheduling-independent resource is one for which requests can be considered regardless of the tasks' execution order. Examples of this resources are the logic blocks, DSPs and on-chip memory. Consumption of these resources must be simply added up and it is only related to the instantiation/presence of a task (line 10 in Algorithm 3). Instead, a scheduling-dependent resource is one whose requests must account for the execution order of other tasks that request the same resource. Power consumption and off-chip memory bandwidth are examples of scheduling-dependent resources. Let us suppose that a slot can accommodate for tasks A and B, based on their consumption of logic blocks, DSPs and off-chip memory. If both tasks require 60% of the off-chip memory bandwidth, they can be assigned to the same slot only if they are not scheduled to execute in parallel. Currently, our formulation efficiently considers scheduling-independent resources. Scheduling-dependent resources can be treated as if they were scheduling-independent at the price of a pessimistic output schedule. Note that, to efficiently treat schedulingdependent resources, the dependencies in the task graph of a slot, G_s , are no more sufficient conditions to determine a total execution order for tasks in slot s.

We require tasks to be implemented without pipelining between a producer and a consumer tasks. In workloads that do not respect this constraint, pipelined tasks must be merged to a single task in the input dependency graph. These assumptions are dictated by the context of cloud data centers. Here, FPGAs are available for multiple users as a general-purpose reconfigurable platform for different types of workloads. Scheduling is thus possible under some some reasonable and acceptable restrictions on the input workloads.

V. EXPERIMENTAL RESULTS

We evaluated our algorithm on a benchmark composed of almost 30000 graphs. Each graph's topology and the tasks' resources are pseudo-randomly generated from real workloads, based on our experience in FPGA design. We target the Xilinx Spartan 7 XC7S25 FPGA and consider a 3D model with CLBs, BRAM blocks and DSPs for resources, as in sub-section IV-A. For each workload, we computed the optimum makespan by means of a Mixed Integer Linear Program (MILP) that, due to space limitations, is not included in this paper. Because of the excessive runtime of the MILP formulation, we did not evaluate workloads with more than 15 tasks. All results are available at [17].

The left-most columns in Table II report, for each workload, the most relevant values for the cumulative overhead distribution. This distribution expresses the cumulative probability that an algorithm produces a scheduling with a given overhead, relative to the optimum makespan (calculated by the MILP formulation). The table must be read as follows. Each cell contains the probability that schedules produced for a type of workload (label on the table rows) have an overhead of up to X%, where X is the column's label. For instance, each cell in the column labeled with 0% contains the probability that an heuristic adds up to 0% overhead, hence a schedule is optimal. For our heuristic (SLOT), optimal schedules are produced for 96% of workloads with 6 tasks, for 91.5% of workloads with 7 tasks and so on up to 65.8% for workloads with 15 tasks. Columns labeled with 10% and 20% are useful to understand performance for moderately constrained systems, i.e., systems where the deadline or time budget falls within 10% or 20% of the optimum makespan. Here, our contribution produces a valid schedule in at least 90% of the cases, for all workloads. By considering a weighted average on all the workloads (last row in Table II, weighted on the number of tasks per workload), we can see that our heuristic returns optimal solutions in the 71.3% of the cases.

To demonstrate the effectiveness of our heuristic with respect to related work, we compared with the Next-Fit version of Heterogeneous Earliest Finish Time (HEFT) [4] heuristic, HEFT-NF. HEFT is commonly used in the literature as a baseline for comparison (see [5], [18]) because of its simplicity and high performance. To the best of our knowledge, a direct comparison with other work is impossible without sensibly denaturing existing heuristics, thus biasing the comparison. On one hand, the works cited in Section II are based on simpler 1D, 2D resource models that are valid for less recent FPGAs, e.g., FPGAs that did not always embed DSPs or on-chip RAM blocks. On the other hand, related works are based on design assumptions that conflict with the context of FPGA-based servers in cloud data centers. For instance, the contribution in [19] is based on partial reconfiguration. In [10], independent tasks are packed, whereas we account for dependencies that partially constrain schedules.

HEFT is a list scheduling algorithm where tasks are scheduled in decreasing order of their upward rank, that is computed based on the critical path (in terms of hardware execution time) from a task to the dependency graph's sink. HEFT was initially proposed for multi-processor platforms and is directly adaptable to reconfigurable platforms: tasks are assigned to *logical* processors (our slots) rather than physical processors. Many variants of HEFT exist in the literature. We selected the HEFT-Next-Fit as it improves the utilization of logic processors (FPGA slots). In HEFT, if a task t does not fit a logic processor p because of resource constraints, t and all higher-rank tasks are assigned to another logic processor (a new slot, in our case). In HEFT-NF, instead, p can execute tasks with higher ranks than t, as long as there are available resources.

Entries in Table II for HEFT-NF have lower values than those for our algorithm. With respect to the latter, thus, HEFT-NF produces good quality schedules with a lower probability. By comparing identical rows for SLOT and HEFT-NF, we can see that the cumulative overhead added by HEFT-NF is distributed further away from the optimum (0% column). Hence, schedules produces by HEFT-NF have more important overheads. On average, last row in Table II, only 32.8% of the HEFT-NF solutions coincide with the optimum.

We can understand the results in Table II by pondering on the criteria used by the heuristics to schedule tasks. Note, that these considerations are valid for the family of HEFTbased algorithms. These algorithms distribute tasks to slots mainly based on the position of a task on a DAG's critical path. Thus resulting schedules are heavily influenced by a workload's topology. On the contrary, our heuristic constructs a total order for slots by "cherry picking", at each iteration, the longest task (dominating task), regardless of its location in the DAG. Within each slot, the longer latency of the dominating task hides the shorter latencies of dominated tasks.

To report on worst-case latencies, Fig. 4 shows the cumulative distribution for the weighted average of all workloads (last row in Table II). This average is weighted by the number of graphs per workload. For our heuristic, on average, only 5.36% of all schedules have an overhead above 30% the optimal makespan. In 3 cases, out of 29979, our heuristic adds an overhead equal to 130% the optimal makespan (left top corner in Fig. 4). These extreme cases will be scrutinized to improve the heuristic's behavior.

The three right-most columns in Table II report the runtime of the MILP formulation, our heuristic and HEFT-NF. These runtimes refer to our Java 8 implementation on a 64 bit Java Virtual Machine, version 1.8.0_201. The computing environment is a workstation with 2 sockets, 16 cores per socket and 64 logical CPUs, at 3.5 GHz. Regardless the quality of our implementation, these runtimes show that HEFT-NF scales better than our heuristic. This is due to the fact that computing candidate slots in our algorithm is more sensitive to increases in the workload's size. Nevertheless, in absolute terms, they demonstrated SLOT does not have a prohibitively high execution time compared to HEFT-NF, making it appeal-

 TABLE II

 Comparison of the cumulative overhead distribution and runtime of heuristics.

	Cumulative overhead distribution									Average runtime		
Tasks per workload	SLOT			HEFT-NF				MILP	SLOT	HEFT-NF		
	0%	≤ 5%	≤ 10%	≤ 20%	0%	≤ 5%	≤ 10%	≤ 20%			-	
6 tasks (700 graphs)	96%	98.2%	98.4%	98.8%	71.7%	72.5%	73.8%	79.7%	8 ms	11 ms	44 ms	
7 tasks (1100 graphs)	91.5%	95.4%	96.5%	98%	60.2%	63.8%	68.1%	79.7%	32 ms	13 ms	44 ms	
8 tasks (1600 graphs)	84.4%	92.1%	94.2%	97.2%	51.6%	57%	64%	78%	180 ms	14 ms	45 ms	
9 tasks (2200 graphs)	78.7%	88.5%	92.4%	96.5%	41.5%	48.4%	57.4%	75.4%	791 ms	17 ms	45 ms	
10 tasks (2856 graphs)	74.7%	85.5%	90.3%	95.4%	31.7%	39.5%	51%	73.4%	14.5 s	20 ms	46 ms	
11 tasks (3318 graphs)	67.6%	82.4%	88.3%	93.5%	30.8%	37%	49.8%	74.6%	21 s	23 ms	47 ms	
12 tasks (3787 graphs)	69%	81.9%	87%	91.3%	30.5%	39%	55%	75.9%	18 s	29 ms	47 ms	
13 tasks (4444 graphs)	68.1%	81%	86.1%	90.8%	26.9%	35.2%	51.3%	75%	61 s	36 ms	48 ms	
14 tasks (4598 graphs)	66.5%	79.6%	84.1%	93%	27.6%	37.8%	54.2%	79.9%	87 s	46 ms	49 ms	
15 tasks (5376 graphs)	65.8%	82.8%	85.9%	90.6%	25.5%	37.9%	54.1%	78.8%	200 s	62 ms	50 ms	
Weighted average (29979 graphs)	71.3%	83.9%	88.1%	93.1%	32.8%	41.3%	54.8%	76.7%				

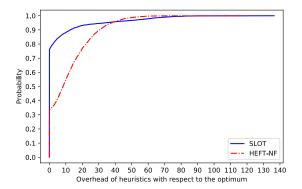


Fig. 4. Cumulative distribution of the overhead, for a weighted average of all workloads (last row in Table II).

ing with respect to the expected benefits in the makespan. These runtimes indicate in which scenario our implementation can be used to take scheduling decisions. The relation between an algorithm's runtime and the frequency at which decisions are needed is the factor that distinguishes between on-line or off-line scenarios.

VI. CONCLUSIONS AND FUTURE WORK

We proposed a new heuristic that schedules tasks in a time-constrained dependency graph to improve the utilization (profitability) of cloud servers equipped with FPGAs. The formulation of our heuristic is generic and considers k-dimensional models of resources whose requests do not dependent on scheduling choices and are constant in time. We compared our contribution to the next-fit version of the wellknown Heterogeneous Earliest Finish Time heuristic (HEFT-NF), that is the best variant of HEFT for FPGAs. In a benchmark of 29979 random dependency graphs, on average, HEFT-NF produces optimal schedules in 32.8% of the cases as opposed to 71.3% for our contribution. SLOT could even be used in scenarios with partial reconfiguration to group tasks into runtime reconfigurable regions. This allows a direct comparison with other contributions such as [19]. Another direction for future work is the efficient inclusion of other resources, especially resources that are independent by the

internal scheduling of each slot but constraints on them can impact on the overall makespan (e.g., energy consumption of tasks, network and memory bandwidth, input/output FPGA resources).

References

- J. Weerasinghe, R. Polig, F. Abel, and C. Hagleitner, "Network-attached fpgas for data center applications," in *FPT*, 2016, pp. 36–43.
- [2] S. Hartmann and D. Briskorn, "A survey of variants and extensions of the resource-constrained project scheduling problem," Working Paper 02, 2008.
- [3] J. Blazewicz, J. Lenstra, and A. Kan, "Scheduling subject to resource constraints: classification and complexity," *Discrete Applied Mathematics*, vol. 5, no. 1, pp. 11 – 24, 1983.
- [4] H. Topcuoglu, S. Hariri, and M.-Y. Wu, "Performance-effective and lowcomplexity task scheduling for heterogeneous computing," *IEEE Trans.* on Par. and Dist. Sys., vol. 13, no. 3, pp. 260–274, 2002.
- [5] Y. Qu, J.-P. Soininen, and J. Nurmi, "Static Scheduling Techniques for Dependent Tasks on Dynamically Reconfigurable Devices," *J. Syst. Archit.*, vol. 53, no. 11, pp. 861–876, 2007.
 [6] S. M. Loo and B. E. Wells, "Task scheduling in a finite-resource,
- [6] S. M. Loo and B. E. Wells, "Task scheduling in a finite-resource, reconfigurable hardware/software codesign environment," *INFORMS J.* on Computing, vol. 18, no. 2, 2006.
- [7] J. Teller and F. Ozguner, "Scheduling tasks on reconfigurable hardware with a list scheduler," in *ISPA*, 2009, pp. 1–4.
- [8] W. Housseyni, O. Mosbahi, M. Khalgui, and M. Chetto, "Real-Time Scheduling of Reconfigurable Distributed Embedded Systems with Energy Harvesting Prediction," in *DS-RT*, 2016, pp. 145–152.
- [9] A. Guillaume, S. Manu, B. Anne, R. Yves, and R. Padma, "Coscheduling algorithms for high-throughput workload execution," *Journal* of Scheduling, vol. 19, no. 6, pp. 627–640, 2016.
- [10] K. Danne and M. Platzner, "Partitioned scheduling of periodic real-time tasks onto reconfigurable hardware," in *IPDPS*, 2006, p. 8.
- [11] J. chiou Liou and M. A. Palis, "An efficient task clustering heuristic for scheduling dags on multiprocessors," in Workshop on Resource Management at IPDPS, 1996, pp. 152–156.
- [12] G. C. Buttazzo, Hard Real-Time Computing Systems: Predictable Scheduling Algorithms and Applications, 3rd ed. Springer, 2011.
- [13] K. Danne, R. Mühlenbernd, and M. Platzner, "Server-based execution of periodic tasks on dynamically reconfigurable hardware," *IET Computers* & Digital Techniques, vol. 1, pp. 295–302, 2007.
- [14] M. Götz, "Run-Time Reconfigurable RTOS for Reconfigurable Systemson-Chips," Ph.D. dissertation, Faculty of Computer Science, Electrical Engineering and Mathematics, University of Paderborn, 2007.
- [15] M. Götz, F. Dittmann, and C. Pereira, "Deterministic Mechanism for Run-time Reconfiguration Activities in an RTOS," in *INDIN*, 2006, pp. 693–698.
- [16] J. Gross, J. Yellen, and M. Anderson, *Graph Theory and its Applications*, 3rd ed. CRC Press, 2018.
- [17] "SLOT evaluation," https://github.com/SLOTAlgorithm-FPGA, 2020.
- [18] Y. Shi, Z. Chen, W. Quan, and M. Wen, "A Performance Study of Static Task Scheduling Heuristics on Cloud-Scale Acceleration Architecture," in *ICCDE*, 2019, pp. 81–85.

[19] Y. Qu, J. Soininen, and J. Nurmi, "Using Constraint Programming to Achieve Optimal Prefetch Scheduling for Dependent Tasks on Run-Time Reconfigurable Devices," in SOCC, 2006, pp. 1–4.